

Commercial Order Desk:

P 613 244 3773 F 613 244 8553

E <u>order@eurotilestone.com</u>

General Inquiries:

P 613 244 4315 F 613 244 4320

E <u>info@eurotilestone.com</u>

3103 Hawthorne Rd | Ottawa, Ontario K1G 3V8

Connect with us on:



http://eurotilestone.com/





The year 1951 marked a milestone in the Spanish construction industry, when the young Boada brothers invented the professional manual cutter for hydraulic mosaic. This ground-breaking tool, christened with the name of RUBI, served as the stepping stone for developing Germans Boada, S.A. Currently, this multinational company designs, manufactures and distributes best-seller equipment and tools for cutting and laying tiles.

The group headquarters are located in Rubi, near Barcelona, and the logistics and industrial center is established in Santa Oliva (Tarragona). The productive and logistics center, recently expanded to 220,000 Sqf.. counts on an automated warehouse and the latest technology in order management. These facilities and resources, combined with optimal inventory management, quarantee a daily service to major markets with tight deadlines, satisfying the current needs multiple distribution channels worldwide. Its international vocation, very present since its creation, makes Germans Boada S.A. a global company with a presence in over 100 countries through an extensive network of branches and participated companies.

In 1999, due to the increasing satisfaction of thousands of tile installers worldwide, RUBI Tools USA opened its doors to the most ambitious and skilled construction professionals in the United States. Strictly committed to its customers and distributors, the company is currently considered the leader manufacturer of tile laying equipment and related building tools in North America.

RUBI Tools USA is heavily investing in the future of the tile industry. The company recognizes that in order to become a top influencer in the construction field, it has to be solidly pledged to the latest technology trends. Accordingly, RUBI Tools USA offers cutting edge tile tools with an unparalleled level of quarantee.

Beyond history, sales or technology, the success of RUBI Tools USA is rooted in a team of specialists and customer representatives who are always ready to face any kind of challenge. The team is also actively participating in the social conversation, monitoring what thousands of tile experts or knowledge seekers have to say about the brand. To stay tuned for the latest updates, events, and offers, visit us on Facebook, Twitter, YouTube and our blog Tiling World.

INDEX PAGE Wet Saws 4 **Wet Saws Accessories** 12 Diamond Blades 14 **Polishing Pads** 17 18 Tile Cutters Slab System 32 36 **Suction cups** Tile Level Antilippage System 37 **Mixers** 40 45 Rubiscraper 42 **Drill bits and drilling systems 51** Tile spacers $\times \times \times \times$ **53 Trowels 55** Accessories **57 Floats 58 Grout Cleaning System** 60 **Sponges** 61 Knee pads **Rubber Buckets** 62 64 **Rubber Chutes 67 Displays**



The breaking capacities may vary depending on the position of the head, special flanges and disc diameter.

DC-250 ZERO DUST

PRO Grade Bridge Saw.

For Porcelain, Ceramic and Stone Tiles.


- Equipped with ZERO DUST system. Tested and certified by TNO.
- DC-250 1200, chassis with anti-corrosion treatment.
- With adjustable rule (0 to 60°) with lateral stop.
- Plunge effect adjustment allowing adjustment cutting height.
- Single phase direct drive motor, 1.1 kW (1.5 hp) with thermal protector.
- Water pump with Flow control.
- · Heavy duty rigid structure.
- Lateral stops for 45° cuts and miter cuts.
- Includes diamond blade Arrowhead Ø 10", Cable included.

			RPM				Z 1/x2	\otimes	\varnothing		*	
DC-250 850 Zero Dust	1	**1	2790	38"	27"	53x23x49"	2 ½x3 ⅓"	5/8"	10"	121 Lb	154 Lb	\checkmark
DC-250 1200 Zero Dust	1	**1	2790	48"	33"	63x23x49"	2 ½x3 ⅓"	5%"	10"	132 Lb	165 Lb	✓

DC-250 850 Zero Dust	Ref.	54924
DC-250 650 Zero Dust	Voltage	120V-60Hz.
DC 250 1200 7 Dust	Ref.	55948
DC-250 1200 Zero Dust	Voltage	120V-60Hz.

Diamant DX-250 PLUS LASER & LEVEL ZERO DUST





























The breaking capacities may vary depending on the position of the head, special flanges and disc diameter

DX-250 PLUS Laser&Level ZERO DUST

Heavy Duty 10" Bridge Saw with Plunge cut.

For Porcelain, Ceramic and Stone Tiles.

- Set sliding motor on bearings of high precision and reliability. Perfect finishes.
- Equipped with ZERO DUST system. Tested and certified by TNO.
- High performance plunge effect. Maximum cutting height.
- Aluminium structure. Lighter and maximum resistance to hard working conditions.
- With thermal protection and overcurrent
- Water pump cooling disk with plunge cut.
- Diamond blade Ø 10" included.
- Adjustable head with trimmer effect.
- Cable and blade included.
- 2mW line laser.

			RPM				Ø	\bigcirc			<u> </u>
DX-250 PLUS 1000 Laser&Level Zero Dust	1	**1	3400	44"	31"x31"	2 ¾"/5 ½"	5/8"	10"	$66\ ^{15}\!\!/_{16}x33\ \%x50\ ^{13}\!\!/_{16}$	168 Lb	\checkmark
DX-250 PLUS 1400 Laser&Level Zero Dust	1	**1	3400	60"	42"x42"	2 ¾"/5 ½"	5/8"	10"	78x33 %x50 13/16"	192 Lb	\checkmark

DX-250 PLUS 1000 Laser&Level Zero Dust	Ref.	52950
DA-250 PLOS 1000 Laser&Level Zero Dust	Voltage	120V-60Hz.
DV 050 DUUG 1/001	Ref.	52951
DX-250 PLUS 1400 Laser&Level Zero Dust	Voltage	120V-60Hz.

Diamant DS-250 N LASER & LEVEL ZERO DUST



The breaking capacities may vary depending on the position of the head, special flanges and disc diameter.

DS-250 N Laser & Level ZERO DUST

Mobile head machine for high accuracy, ideal for miter cuts.

For Wall tiles, Floor tiles, Porcelain tiles, Marble, Granite and other materials.

- Motor assembly mounted on sliding bearings for maximum precision and reliability. Perfect finishes.
- Equipped with ZERO DUST system. Tested and certified by TNO.
- Wheels and handle included. Easy transport.
- Aluminium structure. Lighter, and maximum resistance to working conditions.
- With thermic and overload security switches.
- Water pump refrigeration of blade with flow control valve.
- With a double set of flanges, one especially designed for miter cuts.
- Motor assembly mounted on sliding bearings for maximum accuracy miter cuts.
- Safety protector for segmented blades.
- 2mW line laser.
- Machine supplied with cable and premium blade.

			RPM				\varnothing	\bigcirc			<u>*</u>
DS-250 N 1300 Laser & Level Zero Dust	1	**1	3400	52"	37 x37"	2"	1"	10"	78x33 %x50"	227 Lb	275 Lb
DS-250 N 1500 Laser & Level Zero Dust	1	**1	3400	60"	42 x42"	2"	1"	10"	86 %x33 %x50"%"	234 Lb	287 Lb

DS-250 N 1300 Laser & Level Zero Dust	Ref.	52934	52936
DS-250 N 1300 Laser & Level Zero Dust	Voltage	120V-60 Hz.lnch.	220V-60 Hz.Inch.
DS-250 N 1500 Laser & Level Zero Dust	Ref.	52944	52946
DS-250 N 1500 Laser & Level Zero Dust	Voltage	120V-60 Hz.lnch.	220V-60 Hz.Inch.



































The breaking capacities may vary depending on the position of the head, special flanges and disc diameter

DX-350 N Laser & Level ZERO DUST

Mobile head machine with plunge effect for total versatility.

For all types of ceramic tiles and building materials like;

Marble, Granite, Facade bricks, Fireproof bricks, etc...

- Motor assembly mounted on sliding bearings for maximum precision and reliability. Perfect finishes.
- Equipped with ZERO DUST system. Tested and certified by TNO
- Aluminium structure. Lighter, and maximum resistance to working conditions.
- High performance plunge effect. Maximum cutting height.
- With thermal and overload security switches.
- Water pump refrigeration of blade with flow control valve.
- Diamond blade Ø 12" (300 mm.) included.
- Allows the use of 12" and 14" blades.
- Adjustable mobile head with plunge effect capability.
- Retractile legs with "shield" function and wheels for easy transportation.

Voltage

- Motor on top and belt transmission.
- With lateral stop for repetitive cuts.
- 2mW line laser.
- Machine supplied with cable.





DT-180 EVOLUTION

7 in. Tile Saw with Stand

For Porcelain, Floor tiles, Wall tiles and other materials.

- Hex wrenches.
- 7 in diamond blade included.
- Cutting wheel wrench.
- Miter guide.
- Table extension.
- Submersible pump.
- Water trays.
- Operator's manual.
- Direct drive motor.
- Plunge and miter cuts.



 DT-180 EVOLUTION With Stand
 Ref.
 58974

 Voltage
 120V AC/ 9 Amps









The breaking capacities may vary depending on the position of the head, special flanges and disc diameter.

DU-200 EVO

C € EH[

Mobile head cutter for renovations and light works.

To cut ceramic and porcelain tiles. Ideal for floor and wall tiles.

- Built-in foldable legs. Very easy to fix.
- With wheels and handle for a more comfortable transport and handling.
- External water tank, easy to handle and clean.
- C³ System, improves blade's cleaning and cooling for a higher performance.
- Motor assembly mounted on sliding bearings and foldable for mitre cuts.
- With lateral stop for repetitive cuts and adjustable square from 0 to 45°.
- Direct drive and reinforced chassis.
- Corrugated tube to protect power cable and water pipe.
- Served with cable and 8" diamond blade type CEV-PRO.
- Equipped with C3 SYSTEM. The most effective cooling and cleaning system for blades. Front blade cooling diffuser with 5 positions depending on the hardness or the abrasion of the material.
- Bi-material handle, better ergonomics.
- Model DU-200 EVO 650: With CEV-PRO type diamond disc Ø 200 mm.
- Model DU-200 EVO 850: With CEV-SUPERPRO diamond disc Ø 200 mm.

	REF			RPM				ightharpoons	\varnothing	\bigcirc	
DU-200 EVO 650	55907	1	9	3200	25 9/16"	17 11/16x17 11/16"	1 3/8"	7∕8″	1" & 5/8"	8"	46 1/16x15 3%x40 3/16" 51.8 Lb
DU-200 EVO 850	54976	1	6	3490	33 7/16"	24x24	1 3/8"	7/8"	1" & %"	8"	53 9/16x15 36x40 3/16" 60 Lb

DU-200 EVO 650	Ref.	55907
DO-200 EVO 650	Voltage	120V-60Hz.
DII 200 EVO 0E0	Ref.	54976
DU-200 EVO 850	Voltage	120V-60Hz.





C € EH[















ND-180 SMART

Portable electric cutter.

Ideal for Wall and Floor tiles. Perfect for repairs and renovations.

The breaking capacities may vary depending on the position of the head, special flanges and disc diameter.

- Direct drive SINGLE PHASE motor.
- Wet cut.
- Light for a comfortable work.
- Easy to use.
- Electric cable: 4.9ft (1.5 m).
- Foldable table for mitering cuts.
- Includes: Diamond blade Ø7" (180mm), CEV-PRO type.
- Includes: Lateral stop for repetitive cuts and 45°.

	REF	/	RPM	\Longrightarrow	Ä,	\oslash	\varnothing		
ND-180 SMART USA	24977	 120V-60 Hz.	3600	7 %"	1 5/16"	7"	5/8"	15 %"x15"x9 %"	26 Lb



	Name	Reference	Rip Cut	Diagonal	Blade	Arbor	Plunge cut	НР
	DT-180 EVO	58974	24''	18''	7"	5/8''	Y	1,3 HP
	DU-200 EVO 650	55907	26''	18''	8''	1" & 5/8"	N	1,1 HP
	DU-200 EVO 850	54976	33''	24''	8''	1" & 5/8"	N	1,1 HP
	DC-250 850 ZERO DUST	54924	38''	27''	10''	5/8''	Y	1,5 HP
	DC-250 1200 ZERO DUST	55948	48''	33''	10''	5/8''	Y	1,5 HP
	DX-250 PLUS 1000 ZERO DUST	52950	44''	31"	10''	5/8''	Y	2 HP
	DX-250 PLUS 1400 ZERO DUST	52951	60''	42''	10''	5/8''	Y	2 HP
	DS-250 N 1300 ZERO DUST	52934	52''	37''	10''	1"	Ν	3 HP
	DS-250 N 1500 ZERO DUST	52944	60''	42''	10''	1''	Ν	3 HP
	DX-350 N 1300 ZERO DUST	52918	58''	41"	12-14''	1"	Y	3 HP
	ND-180 SMART	24977	∞	∞	7"	5/8''	Y	0,7 HP





Laser & Level Kit DV/DC/DS/DX

- · Kit includes:
- Circular bubble level to facilitate proper positioning of the electric cutter.
- Laser Tracer indicating the passage of the disc and facilitates placement of material.
- Laser power: 2 mW
- Laser Class: 2

Education 1 (1.00)	REF	
Laser & Level Kit DV/DC/DS/DX	54999	1



Tile Fixer DV/DC/DS/DX

- Allows the fixing of tiles during cutting, thus avoiding sudden movements.
- Accessory adaptable to DV,DC,DS and DX series (from 2009).

	REF	
Tile Fixer DV/DC/DS/DX	51916	1



Lateral Stop for DW-NL/DC/DS/DX

- Lateral Stop 19 11/16" (50cm).
- Facilitates positioning of tiles, while reducing the percentage of

REF Lateral Stop for DW-NL/DC/DS/DX 54822 1	errors.	,		
Lateral Stop for DW-NL/DC/DS/DX 54822 1		REF		
	Lateral Stop for DW-NL/DC/DS/DX	54822	1	



Table Extension

- Increases work surface for large format ceramic tiles. 23 5/8"x9 1/16" (600x230mm)
- Maximum weight: 22Lb (10kg).
- Available in several models

• Available III Several Models.		
	REF	
Table Extension DS/DX (Since 2013)	54991	1
Table Extension DV/DC	54993	1





Roller Table Extension

- With rollers to simplify movement of the tiles.
- With adjustable foldable legs.
- For DS-250 and DX-350 manufactured before 2013 (ref. 57949).
- Work surface 26 9/16"x22 5/8" (675x575mm) and maximum weight 154lb (70kg).

To the state of th	REF	
Roller Table Extension DV/DW-N/DC/DS/DX (from 2013)	51914	1



Set of flanges for mitering cuts.

- Great accuracy when making miters cuts.
- · Available in several models.

	REF	
Set of flanges DW/DV/DC/DX-250	57991	1
Set of flanges DX-350	51915	1



Adjustable length Lateral Stop DC/DS/DX

- For fixing large format tiles.
- Adjustable to the maximum length of electric cutter.
- Adjustable to the maximum engine declary that
 Ceramic tile blocks laterally thus avoiding any movement.

 Ceramic tile blocks laterally thus avoiding any movement.

• Especia	ty suitable for blocking and execution of repetitive miter.	REF	
Adjustabl	e Length Lateral Stop DC/DS/DX	54844	1



Premium VIPER DRY

- Recommended blade for cutting hard materials such as granite, rustic tiles, clinker, refractory, slate and porcelain tile.
- The specific design of the diamond band offers greater speed of cutting harder materials without sacrificing finish quality.
- 5/8" ring adapter included.
- Thicker center to avoid vibrations and wobbling.

	REF		\bigcirc	\bigcirc	P	\bigcirc
VIPER DRY 4" USA	31926	1	4"	5/8" & 7/8"	1/16"	3/8"
VIPER DRY 4 1/2" USA	31927	1	4 ½"	5/8" & 7/8"	1/16"	3/8"
VIPER DRY 5" USA	31949	1	5"	5/8" & 7/8"	1/16"	3/8"



Premium VIPER WET

- Recommended blade for cutting hard materials such as granite, rustic tiles, clinker, refractory, slate and porcelain tile.
- The specific design of the diamond band offers greater speed of cutting harder materials without sacrificing finish quality.
- 5/8" ring adapter included.
- · Thicker center to avoid vibrations and wobbling.

	REF [\varnothing	\varnothing		
VIPER WET 7" USA	31929	1	7"	5/8" & 7/8"	1/16"	3/8"
VIPER WET 8" USA	31940	1	8"	5%" & 1"	1/16"	3/8"
VIPER WET 10" USA	31941	1	10"	5%" & 1"	1/16"	3/8"
VIPER WET 12" USA	31946	1	12"	1"	1/16"	3/8"
VIPER WET 14" USA	31947	1	14"	1"	1/8"	3/8"



Premium VENOM DRY

- Recommended blade to cut Porcelain, Ceramic, Marble, Granite, Natural Stone.
- 5/8" ring adapter included.

	REF		\bigcirc	\varnothing		ⓓ
Venom DRY 4" USA	31950	1	4"	5/8" & 7/8"	1/16"	1/4"
Venom DRY 4 1/2" USA	31951	1	4 ½"	5/8" & 7/8"	1/16"	1/4"



Premium VENOM WET

- Recommended blade to cut Porcelain, Ceramic, Glass, Marble, Granite, Natural Stone.
- 5/8" ring adapter included.
- Thicker center to avoid vibrations and wobbling.

	REF		Ø	Ø		\odot
Venom WET 7" USA	31960	1	7"	5/8" & 7/8"	1/16"	1/4"
Venom WET 10" USA	31961	1	10"	5⁄8"& 1"	1/16"	3/8"





Premium ARROWHEAD

- Recommended blade to cut fine porcelain tiles.
- High Tech. High speed.

	REF		\oslash	\varnothing		٥
Arrowhead Wet & Dry TURBO 4 1/2"	31916	1	4 ½"	5/8 & 7/8"	1/8"	1/4"
ARROWHEAD 7"	31901	1	7 "	5/8"	1/8"	1/4"
ARROWHEAD 10"	31900	1	10"	5/8"	1/8"	1/4"



Glass

- Recommended blade to cut Glass mosaic, glass blocks and other glass materials.
- High quality finish at low speed.

	REF		\bigcirc	(\varnothing)	(P	\bigcirc
GLASS WET 7"	31994	1	7 "	5%" & 7%"	1/16"	1/4"
GLASS WET 8"	31998	1	8"	5%" & 1"	1/16"	5/16"
GLASS WET 10"	31999	1	10"	5%" & 1"	1/16"	5/16"



Glass

Recommended	REF (\bigcirc	Ø		ⓓ
Glass 7"	31920	1	7 "	5/8"	1/8"	1/4"
Glass 10"	31919	1	10"	5/8"	1/8"	1/4"



- Recommended blade to cut fine porcelain tiles.

High Tech. High speed on porcelain tiles.								
	REF (<u> </u>]Ø	Ø	(P)	\Diamond		
Porcelain Wet & Dry 4 1/2"	31914	1	4 1/2"	5/8 & 7/8"	1/8"	1/4"		
Wet & Dry 4 1/2" Super Pro	31913	1	4 ½"	5/8 & 7/8"	1/8"	1/4"		
Porcelain 7"	31912	1	7"	5/8"	1/8"	1/4"		
Porcelain 10"	31907	1	10"	5/8"	1/8"	1/4"		



Natural Stone

- Recommended blade to cut fine natural stone.
- High Tech. High speed on natural stone.

	REF		\oslash	\varnothing		٥
Natural Stone 7"	31918	1	7"	5/8"	1/8"	1/4"
Natural Stone 10"	31917	1	10"	5/8"	1/8"	1/4"





Grinding Blades

- VACUUM BRAZED embossed plate.
- For edges and surfaces grinding of natural stone, all kind of ceramic tiles and paint or resin coatings.
- For GRINDERS use.
- Maximum recommended speed: 15,300 RPM.

	REF		\varnothing	\varnothing
VDF 100 FINE PRO	31974	1	4"	7/s"
VDG 100 COARSE PRO	31979	1	4"	7/8"



Diamond cutting and grinding blade

For porcelain, granite and marble.

	REF		\bigcirc
Diamond Blade ECD 2IN1 4 ½"	31976	1	5/8"
Diamond Blade ECD 2IN1 5"	31977	1	5/8"





Stone cup wheel

· Perfect for buffing work on any type of natural stone, especially granite and marble, and cured concrete surfaces.

	REF		\varnothing
Stone cup wheel	31921	1	5/s"



- For cleaning of diamond blades.
- Made of corindon with a #100 grit.

	REF	
Cleaning block	05973	5



N-Cleaning Block

- Specifically designed to bring back the diamonds on the rim of diamond blades when cutting porcelain.

 • Made of silicon carbide with a #20 grit.

made of Stiteon ear blue with a #20 grit.	REF	
N-Cleaning Block	05974	5









Polishing Pads

- Resin polishing pads.
- 8 DRY polishing pads.
- Premium cooling technology on both versions (Dry & Wet).
- Will remove scratches from all Natural Stones.

	REF	
Resin Dry Polishing Pad 50 grit 4"	61911	1
Resin Dry Polishing Pad 100 grit 4"	61913	1
Resin Dry Polishing Pad 200 grit 4"	61915	1
Resin Dry Polishing Pad 400 grit 4"	61931	1
Resin Dry Polishing Pad 800 grit 4"	61932	1
Resin Dry Polishing Pad 1500 grit 4"	61933	1
Resin Dry Polishing Pad 3000 grit 4"	61940	1
Resin Dry Polishing Pad final buff 4" (white)	61973	1





Polishing Pads

- Resin polishing pads.
- 8 WET polishing pads.
- Premium cooling technology on both versions (Dry & Wet).
- Will remove scratches from all Natural Stones.

	REF	
Resin Wet Polishing Pad 50 grit 4"	61942	1
Resin Wet Polishing Pad 100 grit 4"	61945	1
Resin Wet Polishing Pad 200 grit 4"	61957	1
Resin Wet Polishing Pad 400 grit 4"	61958	1
Resin Wet Polishing Pad 800 grit 4"	61959	1
Resin Wet Polishing Pad 1500 grit 4"	61961	1
Resin Wet Polishing Pad 3000 grit 4"	61964	1
Resin Wet Polishing Pad final buff 4" (white)	61971	1



Manual diamond polishing pads

Range of diamond rubber pads for roughing and edge polishing, cutting and surfaces of natural stone and ceramic tile.

	REF	
Manual diamond polishing pad - Grit #60	61974	10
Manual diamond polishing pad - Grit #120	61975	10
Manual diamond polishing pad - Grit #200	61976	10
Manual diamond polishing pad - Grit #400	61977	10



Back up pad

The polishing pads are fixed to the holder by VELCRO. The holder provides solid and secure fixing of the whole polishing pad surface.

provides solid and secure fixing of the whole polis	hing pad	surface.
	REF	
Back up pad	61934	1






























Maximum power, the most advanced manual cutter in the market.

For intensive cutting of all types of ceramic and porcelain tiles.

- Powerful breaking system up to 3307Lb (1.500 kg), operable with just one hand.
- · Accurate with soft slider movements.
- Large cutting capacity, up to 21mm thickness. Ideal for large format tiles*.
- Robust with a foldable structure for high strength and easy transportation.
- Excellent performance breaking system: Clean cuts with soft motion.
- Robust chassis, guides and breaking system.
- Swivel square with central pivot for fast and accurate measurements in angle cutting.
- Adjustable lateral stop for repetitive cuts.
- Support base for excellent tile placement.
- Easy to transport: rubber wheels with bearings and handle.
- Interchangeable scoring wheels ranging from Ø 8mm -22mm.
- Includes Ø 8mm and 22mm EXTREME scoring wheels. Reinforced textile bag for transport and protection.

	REF						Æ,	~	Å
TZ-850	17956	1	8	\checkmark	33 7/16"	24x24"	1/8=7/8"	3307 Lb	49,38 Lb
TZ-1020	17955	1	8	\checkmark	40 3/16"	27 %16x27 %16"	1/8=7/8"	3307 Lb	54,23 Lb
TZ-1300	17957	1	8	\checkmark	51 3/16"	$35 \ \%_{16} x 35 \ \%_{16}"$	½=½"	3307 Lb	66,14 Lb
TZ-1550	17958	1	8	\checkmark	61 1/16"	43 ⁵ / ₁₆ x43 ⁵ / ₁₆ "	½ = ½ "	3307 Lb	72,75 Lb























TX-MAX

Professional manual cutter with high-performance multipoint breaker.

For professional cutting of all types of ceramic tile, ideal for porcelain stoneware and extruded stoneware.

- · Highly precise scoring.
- Entire system highly efficient.
- · Reinforced components. Heavy duty.
- High breaking power (1,200 kg) MASTER POWER. One-handed operation.
- Head with extra-long aluminium sliders with "self-lubricating" friction bushings.
- · Portable breaker with aluminium pressure pad, equipped with plastic protector to avoid marking delicate surfaces. Better visibility of the scoring and cutting zone.
- The pressure pad is locked by a ratchet mechanism and is unlocked by the trigger, allowing one-handed scoring and breaking. Faster use. Increases performance with both thin and thick materials.
- Injected-aluminium base, reinforced with a central rib, for increased strength.
- Floating tables and supplementary arms for large-size ceramic tile, increases cutting stability.
- Rotating square, with central pivot point and lateral end stop. Greater precision in angle cuts.
- Handle with soft grip for better ergonomics and comfort.
- Equipped with 8 mm and 22 mm EXTREME scoring wheels. Compatible with the entire plus line of scoring wheels.
- Includes a carrying case (the 1250 model is equipped with wheels to transport the machine).

	REF								
TX-710 MAX	17910	1	10	\checkmark	28"	20x20"	1/8=13/16"	2646 Lb	29.3 Lb
TX-1020 MAX	17916	1	10	\checkmark	40 3/16"	27 %16"	1/8=13/16"	2646 Lb	42.8 Lb
TX-1250 MAX	17922	1	10	\checkmark	49 3/16"	33 7/16"	1/8=13/16"	2646 Lb	57 Lb





















TX-N

Robust and accurate cutter with a angular measurement system, specially suitable for cutting hard materials.

For intensive cutting of ceramic tiles, ideal for porcelain tiles and extruded tiles.

- 1.000Kg power breaker, for cutting hardest materials.
- Central pivot swivel square for quick and accurate measurement of angular cuts.
- Double set of guides for greater visibility and flexion resistance.
- · Adaptable scoring wheels to every material to maximize performance and cutting quality.
- Reinforced breaking feet.
- For large ceramic formats.
- Quick clamping system of the square.
- Lateral stop for repetitive cuts.
- Two-layer base with shock absorption effect.
- Aluminum base of high strength.
- Carrying case of greater resistance.
- Scoring wheel included Ø5/16" (8 mm) & Ø3/4" (18 mm).

	REF					A.	V		Å
TX-700 N	17975	1	12	28"	20"	1/4 = 7/8"	2.205 Lb	\checkmark	46.3 Lb
TX-900 N	17976	1	10	36"	24"	1/4 = 7/8"	2.205 Lb	\checkmark	52.9 Lb
TX-1200 N	17977	1	10	50"	36"	1/4 = 7/8"	2.205 Lb	\checkmark	73.9 Lb





















Maintenance Kit

TR-MAGNET

Suitable for diagonal cuts with a revolving square for high accuracy.

For intensive cutting of ceramic, wall tiles, floor tiles and stoneware.

- Fast operating system with magnet, for one handed use.
- Reinforced operating material. Increased breaking power.
- Revolving square with central pivot for fast and accurate measurements for cutting angles.
- Floating base with shock absorber for better tile breaking.
- Solid steel guides- chromed and rectified, with anti corrosion treatment for greater resistance to bending.
- Multi point breaker with 1.764Lb (800 kg) power.
- Reinforced SOFT-GRIP handle.
- Lateral stop for repetitive cuts.
- Supplement base for large formats.
- · Basecoat with damping effect
- · High-strength aluminum base.
- Interchangeable scoring wheels available between Ø 6mm -22mm.
- Ø 6mm and 10mm scoring wheels and bag-case included.

	REF							\	Å
TR-600 MAGNET	17907	2	18	\checkmark	24"	17x17"	1/8=9/16"	1764 Lb	31 Lb
TR-710 MAGNET	17908	1	15	\checkmark	28"	20x20"	1/8=9/16"	1764 Lb	34 Lb



TS-MAX

Authentic & Original: Lightweight and functional with high performance breaker.

For intensive cutting of ceramic and porcelain tiles.

- Progressive breaking system "SMART POWER" adapts to different material hardness.
- Wide base. Greater base surface for higher stability and cutting quality.
- Reinforced components for heavy duty work. High durability.
- Ergonomic handles. Maximum comfort.
- \bullet Bigger reinforced base for a higher comfort and better stability when cutting.
- \bullet Powerful single point breaker. Up to 1.764Lb (800 kg) breaking pressure.
- Double guide for direct view of scoring/cutting line.
- Chromed steel guides, rectified and calibrated, with anti-rust treatment.
- Lateral stop for repetitive straight and 45° cuts.
- Interchangeable scoring wheels ranging from \emptyset 6mm to 22 mm.
- Includes Ø 6mm and 10 mm scoring wheels and a transport case with reinforced locks and hinges.

	REF							V	
TS-43 MAX (Grey)	18972	1	24	\checkmark	17"	12x12"	1/4=9/16"	1764 Lb	19.4 Lb
TS-57 MAX (Grey)	18973	1	24	\checkmark	22"	16x16"	1/4=9/16"	1764 Lb	21.8 Lb
TS-66 MAX (Grey)	18974	1	20	\checkmark	26"	18 1/4 x 18 1/4"	1/4=9/16"	1764 Lb	29.5 Lb
TS-75 MAX (Grey)	18975	1	20	\checkmark	29 ½"	20 %x20 %"	1/4=9/16"	1764 Lb	33.3 Lb























TQ

Single-guide manual cutter with multipoint breaker and swivel square for higher accuracy in angle cuts.

For frequent use on porcelain tiles and intensive use on floor stoneware and wall tiles.

- Chromed steel trapezoidal-shaped guide.
- Single-guide head with 6 self-adjustable ball bearings that improves scoring.
- Mobile breaker equipped with magnet system for one handed use. Faster use.
- Swivel square with central pivot. More accurate angle cuts.
- Improves visibility when scoring and cutting.
- Injected aluminium base for a higher robustness.
- With lateral stop for repetitive cuts and narrow ribs.
- Equipped with aluminium made support base, for large tiles.
- Soft-grip handle for a higher ergonomics and comfort.
- Includes Ø22mm Extreme scoring wheel. For rough and structured tiles.
- Compatible with Ø22mm scoring wheel (ref. 18914) for smooth surface tiles.

	REF							
TQ-66 26"	14997	1	24	26"	18 1/8 x 18 1/8"	3/16-9/16"	1764 Lb	26 Lb
TQ-75 29"	14998	1	24	29 ½"	20 %x20 %"	3/16-9/16"	1764 Lb	28 Lb
TQ-1020 40"	14999	1	24	40 3/16"	27 %16x27 %16"	3/16-9/16"	1764 Lb	37 Lb



^{*} There are some ceramic materials over 9/16" (15mm) thick which, due to their physical properties, possible inner or surface tensions, are difficult to cut manually. It is recommended to make some sample cuts to determine the compatibility of the product.

TP-S PUSH

Single guide with multipoint separator and angular measurement.

For high quality cutting of ceramics, also ideal for porcelain tiles.

- Guide system highly resistant to impacts resulting in longer product life.
- Ergonomic handle with incorporated separator for greater speed and ease of use.
- Swivel bracket with central pivot for fast and accurate measurements.
- Long-lasting laser engraved square.
- Reinforced breaking feet
- Lateral stop for accurate repetitive cuts.
- Basecoat with damp-proof effect.
- Support base for large formats.
- Carrying handle. (TP-66-S and TP-75-S).
- Designed for 'pushing' the handle to use.
- RUBIFLEX ergonomic handle.
- Thickness adjustment system with 3 positions (6-9 mm./9-12 mm./12-20 mm.), Fast and accurate
- Ø 7/8"(22mm) EXTREME scoring wheel included. (Ref. 01901).

	REF							
TP-66 S	12914	1	12	26"	18 1/8"	3/16-13/16"	2205 Lb	25.4 Lb
TP-75 S	12928	1	12	29 ½"	20 %"	3/16-13/16"	2205 Lb	26 Lb
TP-102 S	11902	1	-	40 3/16"	27 %16"	3/16-13/16"	2205 Lb	-
TP-125 S	11975	1	-	49 3/16"	33 7/16"	3/16-13/16"	2205 Lb	-









* There are some ceramic materials over 9/16" (15mm) thick which, due to their physical properties, possible inner or surface tensions, are difficult to cut manually. It is recommended to make some sample cuts to determine the compatibility of the product.

TP-T PULL

Single guide with multipoint separator and angular measurement.

For high quality cutting of ceramics, also ideal for porcelain tiles.

- Guide system highly resistant to impacts resulting in longer product life.
- Ergonomic handle with incorporated separator for greater speed and ease of use.
- Swivel bracket with central pivot for fast and accurate measurements.
- Thickness adjustment system with 3 positions (6-9 mm./9-12 mm./12-20 mm.), fast and accurate.
- · Long-lasting laser engraved square.
- Reinforced breaking feet
- Lateral stop for accurate repetitive cuts.
- Basecoat with damp-proof effect.
- Support base for large formats.
- Carrying handle. (TP-66-T and TP-75-T).
- Designed for 'pulling' the handle to use.
- RUBIFLEX ergonomic handle.
- Ø 7/8"(22mm) EXTREME scoring wheel included. (Ref. 01901)

	REF						\	
TP-66 T	12917	1	12	26"	18 1/8"	3/16-13/16"	2.205 Lb	23.15 Lb
TP-75 T	12929	1	12	29½"	20 %"	3/16-13/16"	2.205 Lb	24.25 Lb
TP-102 T	11903	1	-	40 3/16"	27 %16"	3/16-13/16"	2.205 Lb	-



SPEED-MAGNET

For the most demanding tiling projects.

For frequent cutting of all types of tiles.

- Quick speed system with magnet, ideal for one-handed use. Easy and fast to use.
- Great visibility during scoring.
- Reinforced structured elements. High breaking power.
- Aluminum base for robustness. Light and easy to transport.
- Solid 20mm steel guides. Chromed and rectified with anti-corrosion treatment for greater resistance to twisting.
- Multipoint breaker 1.764Lb (800 kg) power.
- Reinforced SOFT-GRIP handle.
- Lateral stop for repetitive cuts and 45 degrees square.
- Interchangeable scoring wheels ranging between Ø 6mm-22mm.
- Scoring wheel Ø 8 mm. included.
- Direct view of scoring and cutting line.
- Ideal for glass tiles due to its rubber base.
- 72/92 models:
- -Aluminum lateral support and bigger breaker system.

	REF						W	Å
SPEED-62 MAGNET with case	14988	2	\checkmark	24"	18"	1/8=9/16"	1764 Lb	25.4 Lb
SPEED-72 MAGNET with case	14989	2	√	28"	20"	1/8=9/16"	1764 Lb	30 Lb
SPEED-92 MAGNET with case	14990	2	\checkmark	36"	25"	1/8=9/16"	1764 Lb	37 Lb















Accessories Maintenance Kit

SPEED-N

The most versatile tile cutter in it's range.

For frequent cutting of glazed stoneware, wall tiles or occasional cuts of porcelain

- Reinforced structured elements. High breaking power.
- Chromed and rectified steel guides, with anticorrosion treatment. Higher durability.
- Aluminum base for higher robustness.
- Light and easy to transport.
- With lateral stop for repetitive cuts and 45 degree squares.
- Interchangeable scoring wheels ranging between Ø 6mm to 10mm.
- Direct vision of scoring and cutting line.
- Ideal for glass tiles due to its rubber base.
- 72/92 models;
- -Aluminum lateral support.

	REF						
SPEED 42-N without case	14949	2	-	17"	12x12"	3/16-9/16"	12 Lb
SPEED-62 N with case	14985	2	\checkmark	24"	18x18"	3/16=9/16"	23 Lb
SPEED-72 N with case	14986	2	\checkmark	28"	20x20"	3/16=9/16"	28 Lb
SPEED-92 N with case	14987	2	\checkmark	36"	25x25"	3/16=9/16"	35 Lb

Table Professional Tile Cutters Characteristics

	Name	Reference	Rip Cut	Diagonal Cut	Thickness cut
		17956	33 7/16"	24''	
H.	TZ	17955	40 3/16''	27 %16''	1/8''-13/16''
AT ,	12	17957	51 3/16"	35 7/16"	78716
		17958	61 1/16"	43 5/16''	
4		17910	27 15/16"	20''	
	TX-MAX	17916	40 3/16''	27 %16''	1/8''-13/16''
		17922	49 ¾16''	33 1/16"	
		17975	28''	20''	
	TX-N	17976	36"	24''	1/4''-7/8''
		17977	50''	36''	
	TR-	17907	24"	17"	1/8''-9/16''
	MAGNET	17908	28"	20''	78 -716
		18972	17"	12''	
	TS- MAX	18973	22''	16''	1/8''-13/16''
	MAX	18974	26''	18 ½''	78 - 716
		18975	29 ½"	20 %''	
		14997	26''	18 %"	
	TQ	14998	29 ½''	20 %''	3/16''-13/16''
		14999	36 %''	25 %''	
		12917	26"	18 1/8"	
30	TP-T (PULL)	12929	29 ½"	20 %''	3/16-13/16"
V		11903	40 3/16''	27 %16''	
		12914	26''	18 1/s''	
	TP-S (PUSH)	12928	29 ½"	20 %''	3/16-13/16"
		11902	40 ³⁄16''	27 %16''	, 10 , 10
		11975	49 3/16''	33 7/16''	
		14988	24"	18''	
	SPEED- MAGNET	14989	28"	20"	1/8''-9/16''
		14990	36"	25"	
		14985	24"	18"	
	SPEED-N	14986	28''	20"	3/16''-9/16''
		14987	36"	25"	



















Ref. Accessories 18980 Maintenance Kit

FAST

Light and versatile cutter.

For cutting ceramic tiles.

- Extruded aluminum base.
- New rigid and stable separator.
- Reinforced 18mm guides for greater resilience.
- Four side brackets for a great additional clamping.
- · Wider foam base.
- Chromed steel guides with anti-rust treatment.
- Lateral stop with 45° square.
- Base for greater support of the tile.
- Interchangeable scoring wheels from Ø1/4"(6mm) to 13/32" (10mm).
- Ø1/4" (6mm) scoring wheel included.
- Two-layer base with shock absorption.
- Direct view of the scoring and cutting line.

	REF								
FAST-65	13940	4	48		25 %16"	$17\ {}^{11}\!/_{16}x17\ {}^{11}\!/_{16}"$	1/2"	13.9 Lb	15.4 Lb
FAST-85	13941	2	32	-	33 7/16"	24x24"	1/2"	16.5 Lb	18.7 Lb













Ref.	Accessories
18980	Maintenance Kit

STAR-MAX

Light and versatile cutter.

For cutting ceramic tile.

- Powerful separation because of the new design.
- New support reinforced for durability and powerful separation.
- Reinforced support guides for extra strength
- Ergonomic comfort handle.
- Chromed steel guides with anti-rust treatment.
- Lateral stop with 45° square.
- Base for correct support of the tile.
- Interchangeable scoring wheels from Ø1/4"(6mm) to 13/32" (10mm).
- Ø1/4" (6mm) scoring wheel included.
- Two-layer base with shock absorption.
- Direct view of the scoring and cutting line.

	REF						Å	<u>*</u> \	
STAR-51 MAX With Bag	13937	6	72	20 1/16"	14 ¾16×14 ¾16"	1/2"	9.26 Lb	10.25 Lb	\checkmark
STAR 65 MAX With Bag	13938	6	72	25 %16"	17 11/16x17 11/16"	1/2"	11.7 Lb	12.8 Lb	\checkmark

TEN BRIC Ideal for Mosaics.

For cutting Floor and Wall tiles.


• Nippers with breaker & wheel .• Includes Ø9/16"(14mm) scoring wheel. (Ref. 01960)

	REF				
TEN-BRIC	05975	5	680	¾" 10 mm	0.4 Lb 0.2 kg





SCORING WHEEL CHARACTERISTICS



TC.MAY TC / TC.DI II	,	6 mm 1/4 inch	8 mm 5/16 inch	10 mm 13/32 inch	18 mm 3/4 inch	22 mm 7/8 inch
TS-MAX TS / TS-PLUS TR-MAGNET TR / TR-S SPEED MAGNET SPEED PLUS TF MAX TF MEISTER	GOLD	01945	01958	01946 01949	01950 01952	01961 01964
SPEED-N SPEED SPEED · FAST POCKET STAR MAX / RAPID STAR PRACTIC	GOLD	01945	01958	01946 01949		
STAR PRACTIC			01959	01991	01992	01962
TX / TX-N	GOLD			01993	01994	01965 01900
TP/TP-S/TQ	X					18914 01901
II / TI-T	GOLD			01975 01978	01976 01974	01977 01979
SLIM SYSTEM CUTTER	X					18914 01901
BASIC KIT TEN-BRIC				01:	960 Ø 14 mm 960 Ø 9/16 inch	51001



Ø5/16"

Ø3/8"

Ø3/4"

Ø7/8"

(8mm)

(10mm)

(18mm) (22mm)

(10mm)

Ø3/8"



Slim System Cutter

Hand cutting system with connectable guides.

For hand cutting, large format porcelain, between 3mm & 8mm thick.

- Cutting capacity of 122" (310cm), extendable as needed with additional guides.
- Facilitates a straight cut without deviations.
- Offers high quality performance.
- Progressive separation of the material, reducing the risk of breakage.
- · With silicone cords incorporated in the guides at its base & the fixing suction pads, the SLIM SYSTEM guarantees accurate straight cuts without deviation.
- Tungsten carbide roller with titanium treatment bearing of Ø22mm to offer a high performance and quality cut.
- Separation system, by means of adjustable pincers, which ensure a gradual separation of the tile, thus reducing risk of breakage.
- The set consists of: 3 110cm guides, 1 roller guide with EXTREME scoring wheel with bearings Ø22mm (ref. 01901) and shaft (ref. 18717) for rough surfaces, 1 scoring wheel Ø22mm (ref. 18914) and for smooth surfaces., 2 spreader pincers, 2 suction pads, reinforced nylon carrying case.

	REF					
Slim System Cutter	18911	1	\checkmark	122 ½16" 310 cm	½-5/16" 3-8 mm	15.2 Lb 6.9 kg



slabs or large tiles.

- Auxiliary breaker for the cut of slim porcelain slabs or large tiles.
- To separate thicknesses of 8 mm or more.
- · Soft-grip handle for a better comfort and ergonomic.
- With width adjustement system, to achieve an equal, uniform and symetric distribution of breaking forces when cutting narrow stripes.

	REF	
Slim Separator	18917	1




Pliers Slim Cutter

• Separation system, by means of adjustable pincers, which facilitates and ensures a gradual separation of the workpiece, thus reducing the risk of breakage.

	REF	
Pliers Slim Cutter	18812	1









Slim System Easy Trans

Transport system Slim System

To transport large porcelain slabs.

- Ideal system for easy transportation of large format porcelain sheets.
- System can be used as accessory to SLIM SYSTEM CUTTER (Ref. 18911).
- \bullet Includes two extendable & adjustable guides 160cm & 320cm with 10 suction pads.
- Maximum load: 60kg. 132lbs.
- For sheets up to 3m.

Slim System Easy Trans 18910 1		REF		
	Slim System Easy Trans	18910	1	36.6 Lb 16.6 kg



Slim EASY TRANS supplementary guide set

- Slim Easy Trans has a set of perpendicular guides for increased stability.
- Increases the rigidity of the unit.
- Facilitates handling of the pieces.
- Fast and easy to assemble and disassemble.
- Black anodized finish

Black anodized finish.		
	REF	
Slim EASY TRANS supplementary guide set	18819	1



SLAB TRANS Heavy Duty

- Conveyor/rack for handling ceramic sheets.
- Especially suited for handling thicker pieces.
- Greater structural strength. Reinforced aluminium profile. 2 perpendicular aluminium guides, for greater stiffness.
- Increased LOAD capacity. Includes 6 vacuum suction cups. Load capacity up to 309 lb (140kg).
- Fast and easy to assemble and disassemble.Black anodized finish.Retractable from 165 cm to 320 cm.
- Maximum load capacity: 309 lb (140kg).

	REF	
SLAB TRANS Heavy Duty	18936	1



Vacuum suction pad SLAB TRANS HEAVY DUTY

- This is a replacement suction cup for the SLAB TRANS HEAVY DUTY transport system.
- It can also be used as an additional cup for extra security. Ideal for heavy loads.
- NOTE: Adding more suction cups does not increase the original maximum load of 309 lb (140kg). It provides extra security in case of cup failure.

Vacuum suction pad SLAB TRANS HEAVY DUTY 18827 1





TC-125 CIRCULAR CUTTER KIT

Circular cutter, smooth and precise, ideal for ceramic sheets.

- For cutting all types of ceramic sheets and tiles. Suitable for use with natural and sintered stone. Especially suitable for large tiles.
- Compatible with discs of 125 or 115 mm diameter. (Suitable for discs with reinforcement plate, TVA type).
- Switch with safety lock. Prevents unintentional start-up. Electrical cable with PRCD.
- Direct connection to AS-30 PRO (32 mm diameter) vacuum cleaner. Includes adapter for other models and brands (37, 42 and 50 mm diameter).
- Quick connection and regulating valve for hose** (16 mm diameter). Rubber stopper for suction outlet. Improves ergonomics during wet cutting.
- Cast aluminium disc protector with transparent polycarbonate cover with quick opening and closing system. Facilitates disc change and minimises the projection of particles and water.
- Tilting side guard for mitre cuts. reduces water splashing and improves dust suction.
- Includes TCR-125 SUPERPRO disc (dry cutting), transport case and accessories. Facilitates transport and handling.







Circular saw TC-125

- Portable electric circular saw cutter. Suitable for wet or dry cutting.
- For cutting all kinds of ceramic tiles, ceramic sheet, natural stone and sintered stone. Especially suitable for large tiles.
- Switch with safety lock. Prevents unintentional start-up. Electrical cable with RCD.
- Bi-material additional grip. Principally for mitre cuts.
- Compatible with diamond discs of 125 or 115 mm diameter. (Suitable for discs with reinforcement plate, TVA type).
- Cast aluminium disc protector with transparent polycarbonate cover with quick opening and closing system. Facilitates disc change and minimises the projection of particles and water.
- Includes TCR-125 SUPERPRO disc (dry cutting), transport case and accessories, facilitates transport and handling.

	REF		RPM	5		⇨	\varnothing	Ø			
TC-125 USA	51957	\checkmark	13800	120V-60hz.	13/16-1"	9/16-11/16"	4 1/2-5"	%"	129 ¹⁵ / ₁₆ x94 ½x81 ½"	31 Lb	1





RM Rough Surface Suction Cups

- Suction cups for handling ceramic tiles with rough and/or slightly structured surfaces.
- Injected polycarbonate body. Very light.
- Metal reinforcement in the lever base for greater tensile strength.
- Ergonomic polypropylene handle, for faster, safer handling.
- Natural rubber.
- Maximum load capacity: 55 lb(25 kg).
- Suction cup diameter: 4 3/4(120 mm).

	REF	
RM Rough Surface Suction Cups	66929	1



RM Rough Surface Double Suction Cup

- Double suction cup for handling ceramic tiles with rough and/or slightly structured surfaces.
- Injected polycarbonate body. Very light.Metal reinforcement in the lever base for greater tensile strength.Ergonomic polypropylene handle, for faster, safer handling.Natural rubber. Maximum load capacity: 121lb (55 kg).
- Suction cup diameter: 4 3/4(120 mm).

	REF	
RM Rough Surface Double Suction Cup	66952	1



Suction cup with Vacuum Pump

- Suction cup for handling large and heavy ceramic tiles.
- · Adapts to any surface finish.
- · Suction applied by manual vacuum pump.
- · Load loss indicator (red mark).
- Pressure-release mechanism.
- Maximum load capacity: 243 lb(110kg)

- Maximum todu capacity. 243 tb(110kg).	REF	
Suction cup with Vacuum Pump	18919	1



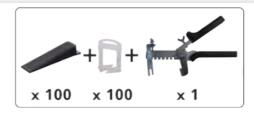
Grout Saw & Suction cup

or out saw & suction cup				
	REF			
Single suction cup	65900	1		
Double Suction Cup	66900	1		
Triple Suction Cup	66904	1		











Kit Delta Leveling System

- The kit consists of 1 pliers, 100 clips and 100 reusable wedges.
- · Packaged in a handy bucket.

	REF	
Delta leveling system kit 1/32" clips	03902	1
Delta leveling system kit 1/16" clips	03903	1



Delta Leveling System Clip

- Made in PP.
- Different models available:
- Clip 1/32" (1 mm) 1/16" (1.5 mm) and 3/32" (2 mm). for tiles from 1/8" (3mm) to1/2" (12 mm).
- 1/8" (3 mm) clip for tiles from 1/4" (6 mm) to 9/16"(15 mm).

	REF		
200 clips 1/32" delta lev. sys	02851	21	168
400 clips 1/32" delta lev. sys	02839	13	104
2400 clips 1/32" delta lev. sys	02870	1	16
200 clips 1/16" delta lev. sys	02841	21	168
400 clips 1/16" delta lev. sys	02842	13	104
2400 clips 1/16" delta lev. sys	02855	1	16
200 clips 1/8" delta lev. sys	02867	21	168
400 clips 1/8" delta lev. sys	02868	11	88
2400 clips 1/8" delta lev. sys	02869	1	16



Delta Leveling System Pliers

- Made of steel with ergonomic plastic handles.
- Protective sleeve on the clamp to avoid damaging the tile.
- 6 positions height adjustment according to the thickness of the

cerannic tite.		
	REF	
Delta Leveling System Pliers	02847	1





Delta Leveling System Wedge


- · Made in PP.
- Reusable.

	REF		
Delta Leveling System Wedge (B-200 un)	02844	13	96
Delta Leveling System Wedge (B-400 un)	02845	6	48
Delta Leveling System Wedge (B-1200 un)	02857	1	18

CONSUMPTION

Tile Level Quick Antilippage System





Kit TILE LEVEL QUICK

• The set consists of pliers, 100 straps and 100 reusable caps. Packaged in a handy bucket.

REF Kit TILE LEVEL QUICK 02941



TILE LEVEL QUICK Pliers

• Ergonomic design with bimaterial handle. Made of very light and resistant materials. Tighten regulation system depending on the thickness of the ceramic tile.

	REF	
TILE LEVEL QUICK Pliers	02989	1



TILE LEVEL QUICK Heavy Duty nipper

- Metal version of the plastic TLQ nipper, fully compatible.
- Made of zinc-plated carbon steel.
- Ergonomic bi-material handle (plastic and rubber).
- Height adjustment with regulation screw (no tools required).

	REF	
TILE LEVEL QUICK Heavy Duty nipper	03900	1



TILE LEVEL QUICK Straps

- For tiles between 1/8" and 3/4" (3mm and 16 mm).
- Made of technical polymer non-hygroscopic.
- · Doesn't need soaking before use.
- The strip thickness guarantees minimum grout of 1 mm.
- Ensures continuous tension between strips and capsgrrove.
- · Grooved bases to improve the wetting of ceramic tile.

	9	
	REF	
TILE LEVEL (B-100 u.) Strip	02893	6
TILE LEVEL (B-400 u.) Strip	02895	6



TILE LEVEL QUICK Caps

• Reusable caps.Made of POM. Its design ensures even distribution of the contact pressure.

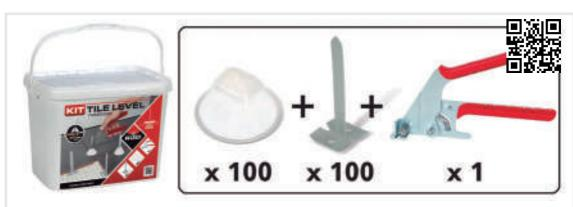
	REF	
TILE LEVEL CAPS (B-100 u.)	02890	10
TILE LEVEL CAPS (B-400 u.)	02892	8

CONSUMPTION

	EXTRA-LARGE FORMATS											SQUARE F	ORMATS					
s cm		100x300 40"x118"	120x120 48"x48"	120x360 48"x142"	150x150 59"x59"	150x300 59"x118"	\Leftrightarrow	<u>cm</u> inch	30x30 12"x12"	33x33 13"x13"	40x40 16"x16"	45x45 18"x18"	50x50 20"x20"	60x60 24"x24"	75x75 30"x30"	80x80 31"x31"	90x90 35"x35"	100x100 40"x40"
x pz.	12	18	10	20	14	20	<u></u>	x m ² / 10sq.ft.	44	37	25	20	24	17	14	13	10	10

			RECTANGULAR FORMATS												
	cm	15x60	15x90	15x120	20x40	20x60	20x80	20x100	25x100	30x60	30x90	30x120	40x80	40x120	45x90
***	inch	6"x24"	6"x35"	6"x47"	8"x16"	8"x24"	8"x31"	8"x40"	10"x40"	12"x24"	12"x35'	12"x48"	16"x31"	16"x48"	18"x35"
	x m ² / 10sq.ft.	44	37	33	38	33	31	30	28	28	22	19	19	15	15





TILE LEVEL set

- The set consists of a pliers, 100 straps and 100 reusable caps.
 Packaged in a handy bucket

Packaged in a nandy bucket.		
	REF	
TILE LEVEL set	02992	1



TILE LEVEL pliers

• Can be used for floor and wall tiles.

	REF	
TILE LEVEL pliers	02982	1



TILE LEVEL Straps

- \bullet For tiles between 1/8" and 13/16" (3mm and 20mm).
- Thick with a grout joint of at least 1/32" (0,75mm).

	REF	
TILE LEVEL strap (C-100 u.)	02981	1
TILE LEVEL strap (B-400 u.)	02949	6



TILE LEVEL Caps

• Can be reused up to 25 times.

	REF	
TILE LEVEL cap (C-100 u.)	02980	1
TILE LEVEL cap (B-400 u.)	02947	8

		EXT	RA-LARO	GE FORMA	ATS							;	SQUARE	FORM!	ATS					
 cm	100x150	100x300	120x120	120x360	150x150	150x300		_cm_	30x30	33x33	40x40	45x45	50x50	60x6		5x75	80x80	90x		00x100
inch		40"x118"	48"x48"	48"x142"		59"x118"		inch	12"x12"	13"x13"	16"x16"	18"x18"	20"x20"	24"x2	24" 30)"x30"	31"x31	" 35"x	35" 4	10"x40"
 x pz.	12	18	10	20	14	20	▲	x m ² / 10sq.ft.	44	37	25	20	24	17		14	13	10	0	10
												R	ECTANGULA	R FORMAT	S					
							\Diamond		60 15x90			60 20x80	20x100	25x100	30x60					
								cm 15:					20x100	25x100	30x60					





C € EH[



RUBIMIX-9 N

Versatility by changing the mixing paddle.

For cementitious adhesives, resins, paints and other materials.

- New and improved handle. High comfort and stability.
- 2 speed gearbox and progressive switch (R.P.M. regulation) to optimize the mixing of each material.
- Quick and easy to change the brushes. High comfort.
- Safety lock to prevent unexpected start.
- Power: 1200 W.
- Double insulation.
- Direct connection M14 thread.
- Electronic regulator (1st 0-650 r.p.m. / 2nd 0-850 r.p.m.). Ø maximum paddle: 140 mm.
- Ø 4 3/4" (120 mm.) mixing paddle included.

	REF			W	5	RPM	
RUBIMIX-9 N USA + chuck	24949	2	24	1200 W	110-130V 50-60 Hz.	1ª 0-650 / 2ª 0-850	12.3 Lb 5.6 ka











RUBIMIX-9 N PLUS

More power and performance.

For cementitious adhesives, resins, paints and other materials.

- Powerful 1800W motor for greater mixing capacity and high reliability.
- New and improved handle. High comfort and stability.
- 2 speed gearbox and electronic regulator (r.p.m.) to optimize the mixing of each material.
- Quick and easy to change the brushes. High comfort.
- Electric mixer for mortar of great power: 1800W. Double insulation.
- Safety lock to prevent unexpected start.
- Direct connection M14 thread.
- Electronic regulator (1st 0-450 r.p.m. / 2nd 0-780 r.p.m.).Ø maximum paddle: 160 mm.
- Ø 5 1/2" (140 mm.) mixing paddle included.
- Includes Fast-in Adapter.

	REF			W	5	RPM	
RUBIMIX-9 N PLUS USA + chuck	26958	2	18	1800 W	120V 50-60 Hz.	1ª 0-450 / 2ª 0-780	12.8 Lb 5.8 kg



RUBIMIX E-10 ENERGY

Free movement.

For cementitious adhesives, resins, paints and other materials.

- Brushless motor. Maintenance-free and increases the product's lifespan. Maximum efficiency.
- Powered by 18V 5Ah Li-lon battery.
- Light and strong. Maximum reliability.
- Dual bi-material grip handle. Better ergonomics, comfort and stability
- Equipped with a 2 speed gearbox.
- Progressive switch (RPM control) to optimise the mixing of each material.
- Switch safety lock. Prevents unintentional start-up.
- LED battery-charge indicator.
- Connection to mixing paddles with M14 thread and FAST-IN adapter (included).
- Double-insulated motor.
- Ref. 26965 Includes: Mixer, Battery Charger, 1 battery and M-120-FI mixing paddle.

	REF		<i>5</i> 1	RPM	Å	
Rubimix E-10 Energy 18v cordless mixer	26965	√	100-240V 3A 1° 0 50-60Hz)-420/ 2ª 0-700	19 Lb	1
BATTERY ENERGY 18V 5AH	26966					1







Mixer Paddles FAST-IN 3HELIX

- To mix cement mortars.
- Helix head with 3 paddles for better mixing. Increases performance by 15% compared to the 2-blade head.
- · Less effort in mixing.
- · Less vibrations. Greater comfort.
- Fast connection without tools FAST-IN
- Compatible with RUBIMIX-9 N PLUS or FAST-IN (Ref. 76907) Adaptable to any mixer with M14x2 connection.

	REF	*****	g	<u> </u>	
Mixer paddle M-100-FI 3H	76941	33-44 Lb	21 %"	4"	6
Mixer paddle M-120-FI 3H	76942	33-55 Lb	24"	4 ¾"	2
Mixer paddle M-140-FI 3H	76943	55-88 Lb	24"	5 ½"	2
Mixer paddle M-160-FI 3H	76944	66-132 Lb	24"	6"	2





Adapter FAST-IN thread

- Adapter for use of the FAST-IN mixer paddles.
- Transforms threaded connection M14x2 to quick connection system FAST-IN.
- · Adaptable to any mixer with M14x2 thread.

	REF	
FAST-IN Adapter	76907	1



Paint Mixer

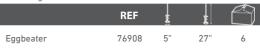
- To mix paint, drywall and mud.
- To mix all materials.
- White zinc coating for rust protection.
- 27" hexagonal shaft.

27 Hexagonat Shart.				
	REF	Į E	į	
Paint Mixer	76909	8 7/16"	27"	6



Eggbeater

- To mix thinset, mortar, grout and other setting materials.
- Reduces the creation of bubbles.
- White zinc coating for rust protection.
- 27" hexagonal shaft.







Mortar mixer paddle - Hexagonal rod

- To mix mortar and other cement based adhesives.
- Made of steel with epoxy coating.
- Hexagonal shaft.

	REF	Ĭ.	k]	****	
Mortar mixer paddle M-100-L	24957	4"	30"	33-44 Lb	2





Standard mixing paddle - hexagonal rod

- To mix all materials.
- Reduces the creation of bubbles.
- Made of steel with epoxy coating.
- 3/8" (10mm) hexagonal shaft.

o, o (romm) notagonal onala	REF	Ę	<u> </u>	*****	
Standard mixer paddle ML-100	24959	4 %"	24"	33-55 Lb	6





Mortar mixer paddle Thread M14 3HELIX

- To mix mortar and other cement based adhesives.
- Helix head with 3 blades for higher efficient mixing.
- Made of steel with epoxy coating.
- M14 x 2 thread connection
- Adaptable directly to RUBIMIX-9 N / 9 N PLUS and other brands.

i 0,	
Mortar mixer paddle M-100-R 3H 25978 4" 21% "	33-44 Lb 2
Mortar mixer paddle M-120-R 3H 25979 4 ¾" 24"	33-55 Lb 6
Mortar mixer paddle M-120-R 3H LONG 26953 4 ¾" 30"	33-55 Lb 6
Mortar mixer paddle M-140-R 3H 76919 5 ½" 23 %"	55-88Lb 2
Mortar mixer paddle M-160-R 3H 76940 6" 23 %"	66-132Lb 2







RUBISCRAPER

Electric grout scraper

for grout removal without breaking the tile.

- Electric scraper perfect for grout removal without breaking the tile.
 It's an ergonomic tool and easy use with 3 speed options. Interchangeable and resharpenable blades available.
- Included 1,5 mm (1/16") and 3 mm (1/8") blades.

	REF		5
RUBISCRAPER USA	66942	1	120V-60Hz
1.5 mm (1/16") blade	66810	1	
3 mm (1/8") blade	66812	1	



PRO HEAVY DUTY SCRAPER 5"

- To remove old coverings (ceramic tiles, wallpaper, vinyl tiles, carpets, paint, etc..)
- Ideal for repair jobs (substitution of broken tiles) and renovations.

	REF	
PRO HEAVY DUTY SCRAPER 5"	66953	1
5 BLADES FOR PRO HEAVY DUTY SCRAPER 5"	66954	1



Joint scraper

- Ergonomic handle with two electroplated tungsten carbide plates with high resistance to abrasion.
- Useable with 1, 2 or 3 plates depending on width of the joint.
- Supplied in blister.

	REF	
Grout Saw	65907	5



- Diamond drill bits to be used with electric drill without hammer.
- The quality of the diamond allows the drilling of ceramics, porcelain, granite, marble and glass.
- Ideal to install bathroom accessories and any type of decorative accessories over ceramic surfaces.
- They must always be used with the EASY GRES guide which allows their adecuate refrigeration ensuring a high accuracy and good results.
- Average life between 5 and 10 holes depending on the material.
- · Body made of steel and bit made of electrodeposited diamond.
- Lateral opening to improve cooling of the drill bit and to allow the elimination of solid waste produced after the drilling of the hole.
- Recommended speed of use between 400 and 1000 r.p.m. depending of the material to be drilled.
- To achieve a better finish and a longer life of the drill bit, it's important to observe the adequate speed of use and to apply a moderate pressure during the drilling. Supplied in blister.

EASY GRES drill bit %a" 04922 10 1000 max. EASY GRES drill bit %a" 04923 10 1000 max. EASY GRES drill bit %a" 04924 10 1000 max. EASY GRES drill bit %a" 04921 10 1000 max. EASY GRES drill bit %a" 04927 10 1000 max. EASY GRES drill bit %a" set 04927 10 1000 max. 1" EASY GRES drill bit %a" set 04925 10 1000 max. 1" EASY GRES drill bit %a" set 04928 10 1000 max. 1" EASY GRES drill bit %a" set 04929 10 1000 max. 1" EASY GRES drill bit %a" set 04929 10 1000 max. 1" EASY GRES drill bit %a" set 04929 10 1000 max. 1" EASY GRES drill bit %a" and w" set 04909 10 1000 max. 1" EASY GRES drill bit %a" and w" set 04909 10 1000 max. 1" EASY GRES drill bit %a" and w" set 04909 10 1000 max. 1" EASY GRES drill bit %a" and w" set 04909 10 1000 max. 1" EASY GRES drill bit %a" and w" set 04909 10 1000 max. 1" EASY GRES drill bit %a" 05961 1 1000 max. EASY GRES drill bit 1 w" 05962 1 1000 max. EASY GRES drill bit 1 w" 05963 1 1000 max. EASY GRES drill bit 1 w" 05965 1 1000 max. EASY GRES drill bit 1 w" 05966 1 1000 max. EASY GRES drill bit 2 w" 05966 1 1000 max. EASY GRES drill bit 2 w" 05967 1 1000 max. EASY GRES drill bit 2 w" 05969 1 1000 max. EASY GRES drill bit 2 w" 05969 1 1000 max. EASY GRES drill bit 2 w" 05969 1 1000 max. EASY GRES drill bit 2 w" 05969 1 1000 max. EASY GRES drill bit 4 " 05997 1 1000 max. EASY GRES drill bit 4" 05981 1 1000 max.	pressure during the dritting. Supplied in blister.	REF		RPM	• • • • • • • • • • • • • • • • • • •
EASY GRES drill bit %** EASY GRES drill bit %** 04924 10 1000 max. EASY GRES drill bit %** 04921 10 1000 max. EASY GRES drill bit %** EASY GRES drill bit %* EASY GRES drill bit 1 %* EASY GRES drill bit 2 %* EASY GRES drill bit 4 ** O5969 1 1000 max. EASY GRES drill bit 2 %* EASY GRES drill bit 4 ** O5969 1 1000 max.	EASY GRES drill bit 7/32"	04922	10	1000 max.	
EASY GRES drill bit %" 04924 10 1000 max. EASY GRES drill bit %" 04921 10 1000 max. EASY GRES drill bit ½" set 04927 10 1000 max. 1" EASY GRES drill bit ½" set 04925 10 1000 max. 1" EASY GRES drill bit ½" set 04928 10 1000 max. 1" EASY GRES drill bit ½" set 04929 10 1000 max. 1" EASY GRES drill bit ½" set 04926 10 1000 max. 1" EASY GRES drill bit ½" set 04926 10 1000 max. 1" EASY GRES drill bit ½" and ½" set 04909 10 1000 max. 1" Replacement adhesives for EASY GRES 20 u. 04999 10 1000 max. EASY GRES drill bit ½" 05961 1 1000 max. EASY GRES drill bit ½" 05962 1 1000 max. EASY GRES drill bit ½" 05964 1 1000 max. EASY GRES drill bit ½" 05964 1 1000 max. EASY GRES drill bit ½" 05964 1 1000 max. EASY GRES drill bit ½" 05966 1 1000 max. EASY GRES drill bit ½" 05966 1 1000 max. EASY GRES drill bit ½ ½" 05966 1 1000 max. EASY GRES drill bit ½ ½" 05966 1 1000 max. EASY GRES drill bit ½ ½" 05969 1 1000 max. EASY GRES drill bit ½ ½" 05969 1 1000 max. EASY GRES drill bit ½ ½" 05969 1 1000 max. EASY GRES drill bit ¼" 05979 1 1000 max. EASY GRES drill bit ¼" 05979 1 1000 max.	EASY GRES drill bit ¼"	04920	10	1000 max.	
EASY GRES drill bit 1/2" set 04927 10 1000 max. 1" EASY GRES drill bit 1/2" set 04925 10 1000 max. 1" EASY GRES drill bit 1/4" set 04928 10 1000 max. 1" EASY GRES drill bit 1/4" set 04928 10 1000 max. 1" EASY GRES drill bit 1/4" set 04929 10 1000 max. 1" EASY GRES drill bit 1/4" set 04926 10 1000 max. 1" EASY GRES drill bit 1/4" set 04909 10 1000 max. 1" EASY GRES drill bit 1/4" and 1/4" set 04909 10 1000 max. 1" Replacement adhesives for EASY GRES 20 u. 04999 10 1000 max. EASY GRES drill bit 1/4" 05961 1 1000 max. EASY GRES drill bit 1/4" 05962 1 1000 max. EASY GRES drill bit 1/4" 05963 1 1000 max. EASY GRES drill bit 1/4" 05964 1 1000 max. EASY GRES drill bit 1/4" 05965 1 1000 max. EASY GRES drill bit 1/4" 05965 1 1000 max. EASY GRES drill bit 2" 05966 1 1000 max. EASY GRES drill bit 2" 05966 1 1000 max. EASY GRES drill bit 2" 05969 1 1000 max. EASY GRES drill bit 2 w" 05969 1 1000 max. EASY GRES drill bit 2 w" 05969 1 1000 max. EASY GRES drill bit 2 w" 05969 1 1000 max. EASY GRES drill bit 2 w" 05969 1 1000 max. EASY GRES drill bit 2 w" 05969 1 1000 max. EASY GRES drill bit 2 w" 05969 1 1000 max.	EASY GRES drill bit 1/16"	04923	10	1000 max.	
EASY GRES drill bit 16 16 17 18 10 1000 max. 1" EASY GRES drill bit 16 16 18 18 18 18 18 18 18 18 18 18 18 18 18	EASY GRES drill bit %"	04924	10	1000 max.	
EASY GRES drill bit %" set 04925 10 1000 max. 1" EASY GRES drill bit %" set 04928 10 1000 max. 1" EASY GRES drill bit %" set 04929 10 1000 max. 1" EASY GRES drill bit %" set 04926 10 1000 max. 1" EASY GRES drill bit %" set 04909 10 1000 max. 1" Replacement adhesives for EASY GRES 20 u. 04999 10 1000 max. EASY GRES drill bit %" 05961 1 1000 max. EASY GRES drill bit 1%" 05962 1 1000 max. EASY GRES drill bit 1%" 05963 1 1000 max. EASY GRES drill bit 1%" 05964 1 1000 max. EASY GRES drill bit 1 %" 05965 1 1000 max. EASY GRES drill bit 1 %" 05965 1 1000 max. EASY GRES drill bit 2" 05966 1 1000 max. EASY GRES drill bit 2" 05967 1 1000 max. EASY GRES drill bit 2 %" 05969 1 1000 max. EASY GRES drill bit 2 %" 05969 1 1000 max. EASY GRES drill bit 3" 05979 1 1000 max. EASY GRES drill bit 4" 05981 1 1000 max.	EASY GRES drill bit ½"	04921	10	1000 max.	
EASY GRES drill bit % set 04928 10 1000 max. 1" EASY GRES drill bit % set 04929 10 1000 max. 1" EASY GRES drill bit % set 04926 10 1000 max. 1" EASY GRES drill bit % set 04909 10 1000 max. 1" Replacement adhesives for EASY GRES 20 u. 04999 10 1000 max. 1" EASY GRES drill bit % 05961 1 1000 max. EASY GRES drill bit 1 % 05962 1 1000 max. EASY GRES drill bit 1 % 05963 1 1000 max. EASY GRES drill bit 1 % 05964 1 1000 max. EASY GRES drill bit 1 % 05964 1 1000 max. EASY GRES drill bit 1 % 05965 1 1000 max. EASY GRES drill bit 2 % 05966 1 1000 max. EASY GRES drill bit 2 % 05966 1 1000 max. EASY GRES drill bit 2 % 05967 1 1000 max. EASY GRES drill bit 2 % 05969 1 1000 max. EASY GRES drill bit 2 % 05969 1 1000 max. EASY GRES drill bit 3 % 05979 1 1000 max. EASY GRES drill bit 4 % 05981 1 1000 max.	EASY GRES drill bit 7/32" set	04927	10	1000 max.	1"
EASY GRES drill bit ½" set 04929 10 1000 max. 1" EASY GRES drill bit ½" set 04909 10 1000 max. 1" EASY GRES drill bit ½" and ¾" set 04909 10 1000 max. 1" Replacement adhesives for EASY GRES 20 u. 04999 10 1000 max. EASY GRES drill bit ½" 05961 1 1000 max. EASY GRES drill bit 1 ½" 05962 1 1000 max. EASY GRES drill bit 1 ½" 05963 1 1000 max. EASY GRES drill bit 1 ½" 05964 1 1000 max. EASY GRES drill bit 1 ½" 05965 1 1000 max. EASY GRES drill bit 1 ½" 05965 1 1000 max. EASY GRES drill bit 2" 05966 1 1000 max. EASY GRES drill bit 2½" 05967 1 1000 max. EASY GRES drill bit 2½" 05969 1 1000 max. EASY GRES drill bit 2½" 05969 1 1000 max. EASY GRES drill bit 3" 05979 1 1000 max. EASY GRES drill bit 4" 05981 1 1000 max.	EASY GRES drill bit ¼" set	04925	10	1000 max.	1"
EASY GRES drill bit %" set 04926 10 1000 max. 1" EASY GRES drill bit %" and %" set 04909 10 1000 max. 1" Replacement adhesives for EASY GRES 20 u. 04999 10 1000 max. EASY GRES drill bit %" 05961 1 1000 max. EASY GRES drill bit 1 %" 05962 1 1000 max. EASY GRES drill bit 1 %" 05963 1 1000 max. EASY GRES drill bit 1 %" 05964 1 1000 max. EASY GRES drill bit 1 %" 05965 1 1000 max. EASY GRES drill bit 2 " 05966 1 1000 max. EASY GRES drill bit 2 " 05967 1 1000 max. EASY GRES drill bit 2 %" 05969 1 1000 max. EASY GRES drill bit 2 %" 05969 1 1000 max. EASY GRES drill bit 3" 05979 1 1000 max. EASY GRES drill bit 4" 05981 1 1000 max.	EASY GRES drill bit 5/16" set	04928	10	1000 max.	1"
EASY GRES drill bit ¼" and ¾" set 04909 10 1000 max. 1" Replacement adhesives for EASY GRES 20 u. 04999 10 1000 max. EASY GRES drill bit ¾" 05961 1 1000 max. EASY GRES drill bit 1 ¼" 05962 1 1000 max. EASY GRES drill bit 1 ¼" 05963 1 1000 max. EASY GRES drill bit 1 ¾" 05964 1 1000 max. EASY GRES drill bit 1 ¾" 05965 1 1000 max. EASY GRES drill bit 2 ¾" 05966 1 1000 max. EASY GRES drill bit 2 ¾" 05967 1 1000 max. EASY GRES drill bit 2 ¾" 05969 1 1000 max. EASY GRES drill bit 2 ¾" 05979 1 1000 max. EASY GRES drill bit 3" 05979 1 1000 max. EASY GRES drill bit 4" 05981 1 1000 max.	EASY GRES drill bit %" set	04929	10	1000 max.	1"
Replacement adhesives for EASY GRES 20 u. 04999 10 1000 max. EASY GRES drill bit ¾" 05961 1 1000 max. EASY GRES drill bit 1 ¾" 05962 1 1000 max. EASY GRES drill bit 1 ¾" 05963 1 1000 max. EASY GRES drill bit 1 ¾" 05964 1 1000 max. EASY GRES drill bit 2" 05965 1 1000 max. EASY GRES drill bit 2 ½" 05967 1 1000 max. EASY GRES drill bit 2 ½" 05969 1 1000 max. EASY GRES drill bit 3" 05979 1 1000 max. EASY GRES drill bit 4" 05981 1 1000 max.	EASY GRES drill bit ½" set	04926	10	1000 max.	1"
EASY GRES drill bit ¾" EASY GRES drill bit 1 ¾" EASY GRES drill bit 2 ¾" EASY GRES drill bit 2 ¼" EASY GRES drill bit 2 ½" EASY GRES drill bit 2 ½" EASY GRES drill bit 2 ½" EASY GRES drill bit 3 ¾ EASY GRES drill bit 4 ¾ EASY GRES drill bit 5 ¾ EASY GRES drill bit 6 ¾ EASY GRES drill bit 9 ¾ EASY GRES d	EASY GRES drill bit $\frac{1}{4}$ " and $\frac{1}{4}$ " set	04909	10	1000 max.	1"
EASY GRES drill bit 1 ½" EASY GRES drill bit 2 ½" EASY GRES drill bit 2 ½" EASY GRES drill bit 2 ½" EASY GRES drill bit 3" EASY GRES drill bit 3" EASY GRES drill bit 4" O5981 1 1000 max.	Replacement adhesives for EASY GRES 20 u.	04999	10	1000 max.	
EASY GRES drill bit 1 %" EASY GRES drill bit 1 %" D5964 1 1000 max. EASY GRES drill bit 1 %" D5965 1 1000 max. EASY GRES drill bit 2" EASY GRES drill bit 2 %" D5966 1 1000 max. EASY GRES drill bit 2 ½" D5967 1 1000 max. EASY GRES drill bit 2 ½" D5969 1 1000 max. EASY GRES drill bit 3" D5979 1 D000 max. EASY GRES drill bit 4" D5981 1 D000 max.	EASY GRES drill bit ¾"	05961	1	1000 max.	
EASY GRES drill bit 1 %" 05964 1 1000 max. EASY GRES drill bit 1 %" 05965 1 1000 max. EASY GRES drill bit 2" 05966 1 1000 max. EASY GRES drill bit 2 %" 05967 1 1000 max. EASY GRES drill bit 2 ½" 05969 1 1000 max. EASY GRES drill bit 3" 05979 1 1000 max. EASY GRES drill bit 4" 05981 1 1000 max.	EASY GRES drill bit 1 1/4"	05962	1	1000 max.	
EASY GRES drill bit 1 ¾" 05965 1 1000 max. EASY GRES drill bit 2" 05966 1 1000 max. EASY GRES drill bit 2 ¾" 05967 1 1000 max. EASY GRES drill bit 2 ½" 05969 1 1000 max. EASY GRES drill bit 3" 05979 1 1000 max. EASY GRES drill bit 4" 05981 1 1000 max.	EASY GRES drill bit 1 %"	05963	1	1000 max.	
EASY GRES drill bit 2" 05966 1 1000 max. EASY GRES drill bit 2 ½" 05967 1 1000 max. EASY GRES drill bit 2 ½" 05969 1 1000 max. EASY GRES drill bit 3" 05979 1 1000 max. EASY GRES drill bit 4" 05981 1 1000 max.	EASY GRES drill bit 1 %"	05964	1	1000 max.	
EASY GRES drill bit 2 1/4" 05967 1 1000 max. EASY GRES drill bit 2 1/2" 05969 1 10000 max. EASY GRES drill bit 3" 05979 1 10000 max. EASY GRES drill bit 4" 05981 1 1000 max.	EASY GRES drill bit 1 ¾"	05965	1	1000 max.	
EASY GRES drill bit 2 ½" 05969 1 10000 max. EASY GRES drill bit 3" 05979 1 10000 max. EASY GRES drill bit 4" 05981 1 10000 max.	EASY GRES drill bit 2"	05966	1	1000 max.	
EASY GRES drill bit 3" 05979 1 1000 max. EASY GRES drill bit 4" 05981 1 1000 max.	EASY GRES drill bit 2 ¼"	05967	1	1000 max.	
EASY GRES drill bit 4" 05981 1 1000 max.	EASY GRES drill bit 2 ½"	05969	1	1000 max.	
	EASY GRES drill bit 3"	05979	1	1000 max.	
EASY GRES drill bit 4 ¾" 05982 1 1000 max.	EASY GRES drill bit 4"	05981	1	1000 max.	
	EASY GRES drill bit 4 ¾"	05982	1	1000 max.	







FORAGRES drill bits Ø 13/16" to 4 3/4" (20 - 120 mm.)

- To drill Floor tiles, Porcelain tiles, Granite and Marble.
- Always use cooled with water and non-hammer electric drill.
- Ø 1 5/8" (40 mm.) drill bit, designed for housing of toilet flushing mechanisms. Supplied in blister.
- Average life between 60 and 80 holes depending on the material

	REF	
FORAGRES drill bit 3/4" (20 mm.)	04970	1
FORAGRES drill bit 1 3/8" (35 mm.)	04972	1
FORAGRES drill bit 1 5/8" (40 mm.)	04963	1
FORAGRES drill bit 2" (50 mm.)	04973	1
FORAGRES drill bit 2 1/2" (65 mm.)	04974	1
FORAGRES drill bit 3" (75 mm.)	04975	1
FORAGRES drill bit 4" (100 mm.)	04976	1
FORAGRES drill bit 4 3/4" (120 mm.)	04977	1





Drill Bit DRYGRES 4DRILL

- Dry drilling; wall tiles, stoneware, porcelain tiles and natural stone.
- Minimum working speed: 2500 r.p.m.
- Hexagonal connection without hammer. Ideal for battery-powered drills.
- Packed in blister.

	REF	
Drill bit DRYGRES 4DRILL Ø 1/4" (6 mm.) HEX	05904	1
Drill bit DRYGRES 4DRILL Ø 5/16" (8 mm.) HEX	05905	1
Drill bit DRYGRES 4DRILL Ø 3/8" (10 mm.) HEX	05906	1
Drill bit DRYGRES 4DRILL Ø 1/2" (12 mm.) HEX	05907	1
Drill bit DRYGRES 4DRILL Ø %/16" (14 mm.) HEX	05908	1
Drill bit DRYGRES 4DRILL Ø 3/4" 20 mm. HEX	05909	1



Drill Bit DRYGRES 4GRINDER

- For drilling in dry wall, stoneware and porcelain tiles.
 Maximum operating speed 14,000 r.p.m. 5/8" thread connection. Usable with grinder (direct connection) or electric drill (adapter ref. 05976). Supplied in blister.

	REF	
DRYGRES drill bit Ø 1/4" (6 mm.)	05993	1
DRYGRES drill bit Ø 5/16" (8 mm.)	05932	1
DRYGRES drill bit Ø 3/8" (10 mm.)	05901	1
DRYGRES drill bit Ø 1/2" (12 mm.)	05933	1
DRYGRES drill bit Ø 3/4" (20 mm.)	05934	1
DRYGRES drill bit Ø 1 1/8" (28 mm.)	05902	1
DRYGRES drill bit Ø 1 3/8" (35 mm.)	05987	1
DRYGRES drill bit Ø 1 3/4" (43 mm.)	05936	1
DRYGRES drill bit Ø 2" (50 mm.)	05903	1
DRYGRES drill bit Ø 2 1/2" (65 mm.)	05937	1
DRYGRES drill bit Ø 3" (75 mm.)	05938	1



KIT FORAGRES

- · Kit includes:
- MULTIDRILL Guide.
- · Tank and hose.
- Diamond drill bits Ø 3/4", 1 1/8", 1 3/8", 1 3/4", 2" and 2 1/2" (Ø 20, 28, 35, 43, 50, 65 mm.) and Case.

	REF	
Kit FORAGRES	50903	1





Kit DRYGRES 4DRILL

- Dry drilling; wall tiles, stoneware, porcelain tiles and natural stone.
- Minimum working speed: 2500 r.p.m.
- · Hexagonal connection without hammer. Ideal for battery-powered drills.
- · Kit consisting of:
- DRYGRES diamond drill bits 4DRILL; Ø 6, 8, 10 and 12 mm. (1/4", 5/16", 3/8", y ½")
- With case.

	REF	
Kit DRYGRES 4DRILL 6,8,10,12 mm (1/4", 5/16", 3/8", y ½")	05911	1





KIT 5 DRY DRILL BITS

The kit includes:

MULTIDRILL guide with suitcase. Dry cutting diamond drill bits: kit 5: Ø1/4" (6mm), Ø3/8" (10mm), Ø1 1/8"(28mm),1 3/8"(35mm) & 2"(50mm). 5/8" thread connection.

	REF	
Kit 5 bits DRYGRES	05996	1





KIT EASY GRES PLUS

- The kit includes: MULTIDRILL guide.
- · Water tank and hose.
- EASY GRES drills Ø 3/4", 1 1/8", 1 3/8", 1 3/4", 2", 2 1/2" and 3" (20, 28, 35, 43, 50, 65 and 75 mm.) and case.

(20, 20, 00, 40, 00, 00 and 70 mmill, and case.		
	REF	
Kit EASY GRES PLUS	50937	10



MULTIDRILL guide

- By fixing with sucker, allows horizontal and vertical holes in the right place, preventing the drill bit from slipping.
- Compatible with dry cutting diamond drill bits, removable diamond drill bits Ø 1/4" to 9/16" (6-14 mm.) and wet cutting diamond drill bits Ø 13/16" to 3" (20-75 mm.).
- Includes hose and tank connection (Ref. 50947).

	REF	
MULTIDRILL guide	50944	1
Tank for MULTIDRILL guide	50947	1



CHUCK

- Chuck attachable to RUBIMIX-9 and 9 PLUS to work with hexagonal and round finishing rods below 12mm. (½")
- Includes chuck key S2 Ref. 71969.

	REF	
Chuck	71967	1



Electric drill adapter

- For the use of dry cutting diamond drill bit with electric drill. (5/8 to $\emptyset 10)$
- Use without hammer.

	REF	
5/8" to Ø10 adapter for electric drill	05977	1
M14 Drill bit adaptor for electric drill	05976	1

Spacer horseshoe

- For Rectify the position of the pieces during installation.
- Thanks to their geometry, horseshoe shaped, these spacers can be combined together to give the same function as a traditional crosshead or "T".

	REF	
SPACER HORSESHOE 1/16" (300 UN) JAR	13841	10
SPACER HORSESHOE 1/8" (250 UN) JAR	13840	10



Tile spacers 1/32" (1mm.)

- For wall & floor tiles with minimum joint.
- · Quality base material, without impurities or imperfections.

	REF	
Tile Spacers 1/32" - (B-300 u.)	02911	10



Tile Spacer 3/32" (2mm.)

- For wall tiles.
- Quality base material, without impurities or imperfections.

	REF	
Tile Spacers 3/32" - (B-300 u.)	02901	10







Tile Spacers 3/16" (5mm.)

- · For floor tiles.
- Quality base material, without impurities or imperfections.
- Hollow structure with internal reinforcements. Supports the tensions and allows to leave into the joint and to grout over.

	REF	
Tile Spacers ³ / ₁₆ " - (B-100 u.)	02903	10
$^{3}/_{16}$ " - (36 x B-100 pc.) DISPLAY BOX	02130	1
Tile Spacers $\frac{3}{16}$ " - (400 pc. JAR)	02282	1



Tile Spacer 1/16" (1.5mm.)

- For wall & floor tiles with minimum joint.
- · Quality base material, without impurities or imperfections.

	REF	
Tile Spacers 1/16" - (B-300 u.)	02912	10
$^{1/16}$ " - (36 x B-300 pc.) DISPLAY BOX	02124	1
Tile Spacers ½1/16" - (1000 pc.) JAR	02280	1







Tile Spacers 1/8" (3mm.)

- For floor tiles with thin joint.
- Quality base material, without impurities or imperfections.

	REF	
Tile Spacers 1/8" - (200 pc.)	02902	10
1/8" - (42 x B-200 pc.) DISPLAY BOX	02127	1
Tile Spacers 1/8" - (1000 pc. JAR)	02281	1





Tile Spacers 1/4" (6mm.)

- · For floor tiles.
- Quality base material, without impurities or imperfections.
- Hollow structure with internal reinforcements. Supports the tensions and allows to leave into the joint and to grout over.

	REF	
Tile Spacers ¼" - (B-100 u.)	02036	10

Tile Spacers







T for grouts 1/32" (1mm)

- · Ideal for placement to "break joint" and perimeter.
- quality base material without impurities or imperfections.

	REF	
T for grouts 1/32" (1mm) (B-300 un.)	02859	10
T for grouts 1/32" (1mm) (B-1000 un.)	02862	1







T for grouts 1/16" (1.5mm)

- · Ideal for placement to "break joint" and perimeter.
- quality base material without impurities or imperfections.

	REF	
T for grouts 1/16" (1.5mm) (B-300 un.)	02860	10
T for grouts 1/16" (1.5mm) (JAR-1000 un.) USA	02715	12









"T" 1/8"

- Ideal for "brick style" tiling and perimeters.
- Quality base material, without impurities or imperfections.

	REF	
"T" spacers 1/8" -(B-200 u.)	02923	10
"T" spacers 1/4" -(B-1000 u.)	02063	1
"T" spacers 1/8" -(JAR-1000 u.)	02399	1





Wedges

- Wedges for tiling.
- Quality base material, without impurities or imperfections.

	REF	
Wedges 3/16" (5 mm.)-(B-500 u.)	02950	10
Wedges 3/16" (5mm.)-(JAR-500 pcs.)	02283	1







"T" 3/16" (5mm)

- Ideal for "brick style" tiling and perimeters.
- Quality base material, without impurities or imperfections.
- Hollow structure with internal reinforcements. Supports the tensions and allows to leave into the joint and to grout over.

	REF	
"T" spacers 3/16" (5 mm.) -(B-100 u.)	02924	10
"T" spacers 3/16" -(JAR-400 u.)	02398	1







Tile spacers TwinFlex® Recoverable and multifunctional.

For creating perfect placement joins in floor and walls.

- Two sizes in the same model, triple function: crosshead, T and lineal separator.
- Translucent for proper visualization of the ceramic tile.
- Allows perfect alignment of the board at two different levels.
- Manufacturated in quality base material, a color for each model identification, patented model.

	REF	8 ' (× / 🔯
TwinFlex® ½16"-1/8" Bag 100	02957	10	100
TwinFlex® 1/16"-1/8" Jar 250	02995	1	250
TwinFlex® 3/32"-3/16" Bag 100	02956	10	100
TwinFlex® 3/32"-3/16" Jar 250	02994	1	250





Ref. 74980 Ref. 72910 Ref. 72911 Ref. 72949

Trowels & notched trowels open RUBIFLEX handle

- Steel plate special high wear resistance with corrosion protection by clear coat.(STEEL)
- Ergonomic RUBIFLEX handle with two textures.
- Perfect flatness of the plate.


	REF				III	J-U
STEEL Flat trowel	72917	6	270			
STEEL notched trowel 1/8" x1/8"	72906	6	270	1/8"	1/8"	
STEEL notched trowel 3/16" x3/16"	74980	6	270	3/16"	3/16"	
STEEL notched trowel ¼"x¼"	72907	6	270	1/4"	1/4"	
STEEL notched trowel ¼"x¾"	74981	6	270	1/4"	3/8"	
STEEL notched trowel 5/16" X5/16"	72908	6	270	1/4"	3/8"	
STEEL notched trowel %"x%"	72909	6	270	3/8"	3/8"	
STEEL notched trowel ½"x½"	74982	6	270	1/2"	1/2"	
STEEL notched trowel triangular 1/4" X7/32"	72911	6	270		1/4"	3/16"
JAGGED TROWEL R-%" (10 mm.)	72910	6	270			3%"
Notched trowels YW	72949	6				



- Tile adhesive (thin-set) application.
- Aluminium structure. Light and resistant. Bi-material handle RUBIFLEX. Improves ergonomics. Stainless steel plate.
- Plate's fixation by 6 electro welded points. Irremovable and maximum mechanical resistance.

	REF	
Pro stainless steel flat trowel	76950	1
Pro stainless steel $1/8$ " x $1/8$ " trowel	76951	1
Pro stainless steel $\mbox{\em 1}''$ x $\mbox{\em 1}''$ trowel	76952	1
Pro stainless steel 5/16" x 5/16" trowel	76953	1
Pro stainless steel ¾" x ¾" trowel	76954	1
Pro stainless steel $\frac{1}{2}$ " x $\frac{1}{2}$ " trowel	76955	1
Pro stainless steel $\%$ " x $\%$ " trowel	76956	1

Notched Trowels and Brick trowels



19"(48cm) Trowels & notched t. closed wood handle

- Steel plate special high wear resistance, corrosion-protected by clear coat (STEEL).
- Perfect flatness of the plate.
 The notches 13/16" x 13/16" (20 x 20 mm.) developed for dosing of glue mortar on uneven floors. Allows more material thickness.

	REF				1111	HE
STEEL FLAT trowel 19" (48 cm.)"	65988	6	312			
STEEL NOTCHED trowel 19" (48 cm.) 1/4" x 1/4" (6 x 6 mm.)	65958	6	312	½" 6 mm	¼" 6 mm	
STEEL NOTCHED trowel 19" (48 cm.) 5/16" x 5/16" (8 x 8 mm.)	65959	6	312	⁵ ⁄16" 8 mm	⁵⁄₁6" 8 mm	
STEEL NOTCHED trowel 19" (48 cm.) 3/8" x 3/8" (10 x 10 mm.)	65983	6	312	¾" 10 mm	¾" 10 mm	
STEEL NOTCHED trowel 19" (48 cm.) 1/2" x 1/2" (12 x 12 mm.)	73973	6	312	½" 12 mm	½" 12 mm	
STEEL NOTCHED trowel 19" (48 cm.) 13/16" x 13/16" (20 x 20 mm.)	75962	6	312	13/16" 20 mm	13/ ₁₆ " 20 mm	



PFP

• Bucket and trowel Ergonomic RUBIFLEX.

Backet and trower Engonomic Robin EDA:	REF		28	L	
PFP05-(7 %")	75420	6	8"	4 5/16"	0.703 Lb
PFP05-(7 1/16")	75418	6	7"	4 1/8"	0.628 Lb
PFP19-4 5/16"	76808	6	4 5/16"	3 1/8"	0.335 Lb
PFP19-5 1/16"	76809	6	5 1/16"	3 %16"	0.37 Lb
PFP33-6 ¾" x 2"	79050	6	6 11/16"	1 15/16"	0.34 Lb





Manual grout mortar applicator

- Great capacity (650 cc) grout mortat applicator.
- · Very light structure made of aluminum.
- It allows an easy, quick and clean application.
- Reduce consumption of grout and after grouting dirt.
 Pressure adjustable with trigger.
- Replaceable and adjustable nozzles to the joint width.
- Also usable for the application of silicone and PU rigid and flexible cartridges.
- Quick and clean application.

	REF	
Manual grout mortar applicator 650 cc.	65990	1
Set of spare pads for grout mortar applicator(Includes screw, piston and 3 nozzles)	65981	1
Spare nozzles for grout mortar applicator (Includes 6 nozzles)	65980	1



- Ideal for wet or abrasives tasks.
- · For minimal risks only.
- Made of 100% latex.
- Conforms to EN420.

	REF	
Latex gloves	20907	12



Shape Template

• Copies the shape of the areas which are awkward to mark onto tiles, for subsequent cutting. Maximum depth 4.5cm (1-3/4").

	REF	
Shape Template	70925	10



Rule support set

- Tungsten carbide edge of great hardness.
- · To rectify cuts of ceramics.

	REF	
Nippers for ceramic tiles	65926	6
Nippers for porcelain and glass tiles	83942	5



Tile beating block

- For a good settlement of tiles.
- · Waterproof and high wear resistance wood.
- Perfect flatness.
- Dimensions: 15 3/4" x 5 3/4" (40x14,5 cm.)
- Ref. 72980 with white natural rubber sheet to prevent damage to the tile.

	REF	
Tile beating block 40 x 14,5 cm. with rubber	72980	1



Rule support set

- For easy adjustment and Leveling of the rule for wall tiling.

• In box of 2 units.		
	REF	
Rule support set 20" (50 cm.)	60998	1



Suction cups

- Maximum load of capacity: 88Lb (40 kg).
- Maximum load of capacity: 176,4Lb (80 kg).
- Maximum load of capacity: 220,5Lb (100 kg).

	REF	
Single suction cup	65900	1
Double suction cup	66900	1
Triple suction cup	66904	1



Rubber mallet - 2 flat sides

• Allows to strike at any angle so as to install the tile into its correct position.

	REF	
White rubber mallet 17.6 oz. (500 gr.)	65913	6
White rubber mallet 26.4 oz. (750 gr.)	65914	6



Dripless heavy duty caulk gun

• Dripless fleavy duty 10 02. Caulk guil.		
	REF	
Caulk gun 9 inch	66992	6



RubiLevel Antishock

- · Levels manufacturated in reliable, resistant aluminum.
- Double machining to ensure a constant precision in the top face and the base.
- Accuracy: 0,5 mm/m.
- Three bubbles, for checking horizontal, vertical and and 45° levels.
- Double and ergonomic bi-material handle.
- · Rubber protector at the ends.

	REF	
RubiLevel Antishock 24" (60 cm.)	76932	8
RubiLevel Antishock 32" (80 cm.)	76933	8
RubiLevel Antishock 40" (100 cm.)	76934	8
RubiLevel Antishock 48" (120 cm.)	76935	8



Folding 4-in-1 working table

- 4 uses in 1: Work bench, scaffold, dolly and creeper.
- Foldable, easy to transport and storage.
- Double sided board: MDF wood side (work bench function) and non-slippery PP plastic side (rest of functions). EASY interchan-
- Reinforced stainless steel area for harder jobs. Avoids damages on wooden surface.
- · Angle conveyor and rule printed on the wooden side. also includes a hole for small drillings (max. 25 mm) and hand tools insterts on metal frame.
- 2 Adjustable heights: 55 cm (21 ⁵/₈") and 80cm(31 ¹/₂")
- Folded table: 80x52x12,5cm(31 1/2"x20 1/2"x4 15/16). 150kg(330Lb.)

 Unfolded table: 115x52x80cm(45 1/4"x 	20 ¹ /2"x31 ¹ /2). 200	Jkg(440Lb.)
	REF	
Folding 4-in-1 working table	66924	1







Grout floats PRO

- For grouting ceramic tiles.
- Grout Float (Ref.84924) with sheet resistant to abrasion.
- Replaceable with spare (ref. 84925).

	REF	
Replaceable Grout float PRO	84924	6
Spare Grout float PRO	84925	15



Flexible plaster floats

• Flexible polyethylene and nonstick base

	REF	
Flexible plastic handle float 12" \times 5" (30 \times 14 cm.)	71904	6



Rough wooden handle floats

- For plastering walls.
- Rough finish.

	REF	
Rectangular float 10" x 7" (27 x 18 cm.)	65947	10
Rectangular float 13" x 9" (34 x 23 cm.)	65948	10



Grout floats PRO

- For grouting ceramic tiles.
- · Black foam rubber
- Grout Float PRO 9"x4" 22.5x10cm.(Ref.10607), with white rubber sheet wear resistant.

	REF	
Rubber grout float 9"x4"x19/32" (22,5x10x1,5cm)	10607	6



Ref.65971

Grout floats Superpro Wood

- For grouting ceramic, wood ergonomic handle.
- Available in different hardnesses of rubber for best finish as the
- Rubber float trowel, with white rubber sheet wear resistant.
- Solid rubber float, with hard rubber abrasion resistant. Thermoflex float, medium hardness.

	REF	
Solid rubber grout float SUPERPRO	65975	6
Rubber grout float SUPERPRO	65971	6
Thermoflex rubber grout float SUPER- PRO	65973	6
SOLID RUBBER FLOAT	65972	6



Smooth plastic handle floats

- Reinforced plate of high resistance to abrasion and long durability.

Perfectly flat base.		
	REF	
Rectangular float 10" x 5" (27 x 14 cm.)	71947	10



RUBICLEAN ECO KIT & SPONGE FLOAT PRO PLUS

· Composed by:

Rubiclean Eco (Ref. 24948), Sponge standard (Ref. 24966), Rubber Trowel for Joints (Ref. 24969) and High absorption sponge plus with handle (Ref. 24988).

	REF	
RUBICLEAN ECO KIT	68910	1



RUBICLEAN TRIPLE SUPERPRO

- Plastic washboy, lightweight and high resistance.
- Equipped with 3 spiral rollers for further draining.
- Includes wheels and carrying handle.
- Capacity: 5.3 gl. (24 l.)
- Useful capacity: 2.2 gl. (10 l.)
- Dimensions: 20 7/8" x 11 1/32" x 14 9/16" (53 x 28 x 37 cm.)
- · Supplied assembled and in 1 unit box.

RUBICLEAN TRIPLE SUPERPRO washboy 21995 1



Sponge float PRO

- Polyurethane foam floats with high absorption.
- The PLUS model has slits for increased performance drag dirt.
- With slits for better performance dragging dirt.





Sponge float SUPERPRO

- Floats with SUPERPRO sponge for grout cleaning and finishing.
- PLUS model has cuts for increased performance in wiping away dirt.

	REF	
Sponge float SUPERPRO PLUS	20908	10





Accessories for Cleaning

• Float sponges for cleaning and finishing tile and grout jobs. Interchangeable sponges adaptable to the ergonomic handle. (ref 22912) and secure attachement to other brands.

Sponges available with different levels of absorption and resistance to abrasion. Comfortable and secure attachement system. PLUS models have cuts for increased drag on the dirt.

	REF	
Float with replaceable SUPERPRO sponge	22900	10
Float with replaceable SWEEPEX SUPERPRO sponge	22916	10
Replaceable SUPERPRO sponge (no cuts)	22910	10
Replaceable SUPERPRO sponge PLUS (with cuts)	22918	10
Replaceable SWEEPEX SUPERPRO sponge (no cuts)	22922	10
Replaceable SWEEPEX SUPERPRO sponge PLUS (with cuts)	22914	10
Replaceable ABRASIVE SUPERPRO sponge	22920	10
Replaceable EPOXY CELLULOSE SUPERPRO sponge	22932	10





Float with 10" (25 cm.) SUPERPRO pads

- To clean ceramic surfaces and other materials.
- Float with three different roughness replaceable pads; soft (red), medium (blue) and hard (brown).
- Float with three very stuff pads (white).
- 3 sets of pads: very soft (white), soft (red), medium (blue) and hard (brown)
- Available set of 3 pads of different roughness: soft (red), medium (blue) and hard (brown).

	REF		
Float + 3 mixed pads	20900	10x4x1"	1
3 pads replacement set - S0FT	20972	10x4x1"	1
3 pads replacement set - MEDIUM	20973	10x4x1"	1
3 pads replacement set - HARD	20974	10x4x1"	1
3 pads replacement set - SOFT/MEDIUM/HARD	20902	10x4x1"	1





Hidro Rounded Sponges

- Hidro Rounded Sponge vacuum packaged 30 units, not individually packed.
- Polyurethane sponges.
- · HIDRO models are highly absorbent.
- Extra large all purpose sponge.

						REF	
Hidro Ro	ounded	Spoi	nge vacı	uum	packaged (30un)	68999	30



Mixed Round Sponge

- Mixed Rounded Sponge vacuum packaged 30 units, not individually packed.
- Polyurethane sponges.
- Mixed models : heavy duty grouting and haze buffer sponges.

	REF	
Mixed Rounded Sponge vacuum packaged (30un)	68997	30



SUPERPRO sponges

- PLUS models have cuts for increased drag on the dirt.
- Ref. 20905 and 20906 available in Palbox

	REF	
SUPERPRO sponge	20905	24
MIXED sponge	20906	24
SUPERPRO sponge SWEEPEX	20928	24
STANDARD PRO sponge	24966	24



Hidro Rounded Sponge-Display

- Sponges provides individually packed and with cardboard display. Polyurethane sponges.
- HIDRO models are highly absorbent.
- Extra large all purpose sponge.

Extra targe att par pood oporige.		
	REF	
XL HIDRO ROUND SPONGE-DISPLAY (22 ¹ / ₂ "x 20 ³ / ₁₆ "x 23 ⁵ / ₈ ")	68995	120



Mixed Rounded Sponge-Display

- •Sponges provides individually packed and with cardboard display. Polyurethane sponges.
- · Mixed models : heavy duty grouting and haze buffer sponges.

	REF	
MIXED ROUND SPONGE-DISPLAY (22 1/2"x 20 3/16"x 23 5/8")	68996	120



Superpro Sponge

Contains x135 units of ref 20905

 Contains x135 units of ref. 20905. Dimensions: 23" x 15" x 47" (60 x 40 x 120 cm 	.).	
	REF	
SUPERPRO sponge palbox	69955	1





Professional knee pads

- · Professional knee pads of great comfort.
- · Made of absorbent material to protect against knocks and bumps of the ground.
- Its internal design is perfectly adaptable to the user's knee.
- · Big leaning surface for optimum stability.
- Adjustable superior fastener.
- . Conforms to FN14404.
- Protection level: 0

	REF	
Professional knee pads	65915	6



SR-1 ergonomic seat

- · Aluminum chassis high strength and stability.
- · Allows an ergonomic position of comfort.
- · Prevents injuries in knees and back.
- · Adjustable seat height and angle for optimum adaptation to each use.
- Robust construction with 7 heavy duty wheels.
- · Includes tray for tools and accessories.
- Ideal for flooring, parquet installation, cleaning and other operations on pavements tasks.
- Replaceable ergonomic knee.
- Maximum weight: 286 lb (130 kg.)

Maximum Weight. 200 tb. (130 kg.)		
	REF	
SR-1 ergonomic seat	81999	1



Gel Duplex knee pads

- Professional knee pads with ergonomic design. Highly comfortable.
- Their design combines the use of hard materials to protect against impacts and uneven floors and soft materials adaptable to the user's anatomy on the inside.
- · Besides protecting the user's knees thanks to the silicone gel in their inside, their studied ergonomics gives them great stability, preventing ligaments and tendons fatigue.
- Wide range of uses thanks to their design " two in one ":
- Can be used together with the external rubber protection of great stability and resistance.
- With the main body only, less bulky, which allows the knee to slide without problem over smooth surfaces.
- They incorporate a double fastener, inferior and superior, easy adjustable.
- . Conforms to EN14404.
- · Protection level: 1





Gel Comfort knee pads

- Ergonomic design professional and high comfort knee pads.
- Its design combines the use of hard materials against impacts and uneven floors and soft materials therein, adapted to the user's anatomy.
- In addition to protecting the user's knees through the use of silicone gel inside, its studied ergonomics provide them with great stability, preventing ligaments and tendons fatigue.
- They incorporate two bands Neoprene closure.
- · Conforms to EN14404.

Protection level: 1		
	REF	
GEL COMFORT knee pads	81998	6



Rubber basket Espuerta N° 2 (3 gal.)

- Flexible. Ideal to carry with one hand.
- Polyamide reinforced with nylon fabric to increase tensile strength. At 86° F the tensile strength is 90 MPa, and elongation 45%.
- · Handles great thickness. Increased resistance.
- Rounded geometry handles. More comfort.

	REF		□ ‡	$\stackrel{\longleftarrow}{\Box}$	
Rubber basket "Espuer- ta" No.2 (3 gal.)	88941	10	5 ½"	14"	3.55 Lb



Rubber bucket "italiano" with flat side & handle (2.7 gal.)

- Flat face. Greater comfort during transport. For easy waste collection.
- Plastic handle grip. Greater comfort.
- Highly resistant metal handle.
- · Walls are reinforced with ribbing.

	REF		<u></u>		
Rubber bucket "italiano" with flat side & handle (2.7 gal.)	88940	10	6 11/16"	13"	4.2 Lb



English rubber bucket "Rubberbuck" (3.70 gal.)

- Embossed scale.
- · With spout to prevent spillages when pouring.
- With reinforced rim for greater resistance.
- Wooden handle grip. Greater comfort.
- · Highly resistant metal handle.
- Clear wire handle with protected ends. Does not get in the way.
- Walls are reinforced with ribbing.

	REF		□ ‡		
English rubber bucket (3.70 gal.)	88803	10	11 7/16"	12"	4.63 Lb



Rubber bucket with graduation no.3 "Rubberbuck" (4 gal.)

- · Embossed scale.
- Highly resistant metal handle.
- · Walls are reinforced with ribbing.



English bucket with grad., spout "Rubberbuck" (3.2 gal.)

- · Highly resistant metal handle.
- · Walls are reinforced with ribbing



Rubber bucket "italiano" with handle (2.7 gal.)

- Greater comfort during transport. For easy waste collection.
- · Plastic handle grip. Greater comfort.
- Highly resistant metal handle.

• Walls are reinforced with ribbing.

REF

Rubber bucket "italiano" with handle (2.7 gal.)

REF

RUBBER 10 6 11/16" 13" 4.2 Lb



RubberMAX 7.9Gal, with handle

- Highly resistant metal handle.
- Walls are reinforced with ribbing

REF
RubberMAX 7.9Gal. with handle 88827







Rubber tray no. 4 "Rubtray" (10.5 gal.)

- Suitable for all types of construction industry professionals
- With reinforced rim for greater resistance.
- · Walls and base reinforced with ribbing.

	REF		□ ‡		
Rubber tray no. 4 (10 gal.)	88935	5	8"	27 %16x20"	14.66 Lb



Rubber basket "espuerta" no. 103 (15.8 gal.)

- Polyamide reinforced with nylon to increase tensile strength. At 86°F the tensile strength is 90 MPa, and elongation 45%.
- · Handles very thick. Increased resistance.

	REF		□ ‡	$\stackrel{\longleftarrow}{\Box}$	
Rubber basket "espuerta" no. 103 (15.8 gal.)	88927	5	17 5/16"	21 %"	11.9 Lb



Plastic bucket model 2 "Lightbuck" (5.8 gal.)

- Greater comfort during transport. Easy waste collection.
- Heavy duty metal handle
- Plastic handle Comfort

- I tastic Hariate. Col	illoit.				
	REF			□ ‡	
Plastic bucket mo- del 2 with plastic	88772	10	14 %16"	10 %"	2 Lb



Rubber basket Espuerta No. 99 (8.7 gal.)

- Flexible. Perfect for carrying with one hand.
- Reinforced with polyamide nylon weave to increase the tensile
- Very thick handles. Greater resistance.
- Handles with a rounded shape. Greater comfort

rialiates with a rounaed sin	apc. or ci	atti toi	11101		
	REF		<u></u>		
Rubber basket "Espuerta" No. 99 (8.7 gal.)	88804	10	13 %"	16"	5 Lb



Rubber tray no. 3 "Rubtray" (6.34 gal.)

- Suitable for all types of construction industry professionals.
- · With reinforced rim for greater resistance.
- · Walls and base reinforced with ribbing.

	REF		□ ‡		
Rubber tray no. 3 (6.34 gal.)	88934	10	6 11/16"	24x17	9.7 Lb



Canarian rubber bucket "Rubberbuck" (4.8 gal.)

- Rounded geometry handles. Comfort.
- Wall with reinforcing ribs

	REF			□ ‡	
Canarian rubber bucket with plastic handle (4.8 gal.)	88906	10	14"	11 7/16"	6.06 Lb



Plastic tub N°. 4 "Flextub" (14.5 gal.)

- Greater comfort during transport. For easy waste collection.
- Lightweight.





Plastic tub N°. 3 "Flextub" (10.5 gal.)

- Greater comfort during transport. For easy waste collection.
- Reinforced handles. Greater resistance.
- Light.





Rubber rubble chute with top metal hopper "Rubchute"

• First segment of chute, with metal top hopper. Designed for loading waste from a wheelbarrow or shovel.

	REF			\Box	□ ‡	₩;	\Box	
Rubber rubble chute with top metal hopper	88811	1	20 ½16" 510 mm	14 15/16" 380 mm	59" 150 cm	55 ½" 140 cm	¾" 10 mm	53.95 Lb 24.47 kg



Rubber rubble chute standard section "Rubchute"

• Attaches to sections with top and side hoppers and to all other chute accessories.

	REF			\Box	□ ‡	₩;	\Box	
Rubber rubble chute standard section	88814	3	20 ½16" 510 mm	14 15/16" 380 mm	43 5/16" 110 cm	39" 100 cm	¾" 10 mm	32.78 Lb 14.87 kg



Rubber rubble chute side-entry section "Rubchute"

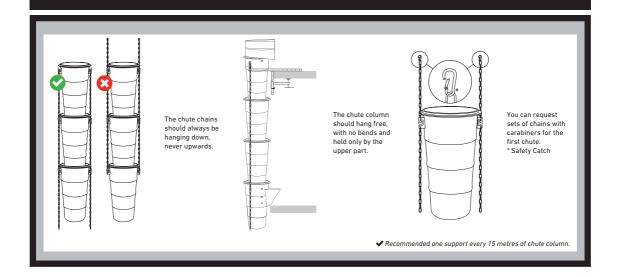
• Rubble chute with side hopper Allows for unloading rubble at an intermediate section of the chute Specially adapted for unloading rubble from windows and balconies.

	REF		Ţ	□ ‡	₩;	\Box	Å
Rubber rubble chute side-entry section	88813	1	14 15/16" 380 mm			¾" 10 mm	42.79 Lb 19.41 kg

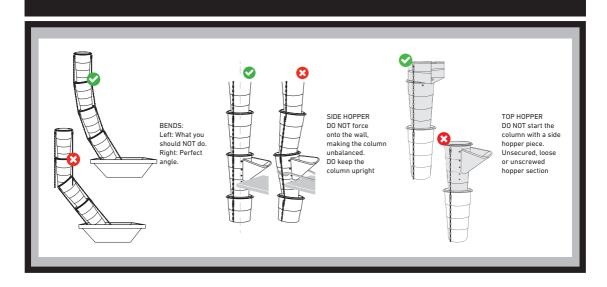




ESSENTIAL RULES TO FOLLOW FOR ASSEMBLY



FOLLOW THE INSTRUCTIONS





Balance beam column hook

• This accessory is compatible with the winch to balance the chute factoning

rusterning.	REF	
Balance beam column hook	88514	1



Chute top metal hopper (only rubber ch.)

- Metal top hopper for loading into rubber chute
- It transforms a straight section into the top segment.

	REF	
Chute top metal hopper (only rubber ch.)	88511	1



Rubble chute chain set

- Set of chains for rubble chute (2un).
- Extra-reinforced. 7mm thickness. DIN 763 standard.

	REF	
Rubble chute chain set (2un)	88519	1



Chute scaffold fastening system

- Mounting bracket to fix top of chute to scaffold.
- Reinforced. Holds the weight of the chutes that hang from it.
- Easily fixes to the scaffold.
- For greater safety and security we recommend installing this piece at intermediate sections of the chute column. Specifically, one piece every 15 metres of chute.

	REF	
Chute scaffold fastening system	88517	1



Rubble chute support bracket for buildings

- · Mounting bracket for the top of the chute column.
- Reinforced. Holds the weight of the chutes that hang from it.
- Easily attachable to any structural element of the building (floor frame, window, balcony, etc.) thanks to its two fixing positions.
- Includes two clamps for ideal fastening.
- For greater safety and security we recommend installing this piece at intermediate sections of the chute column. Specifically, one piece every 15 metres of chute.

	REF	
Rubble chute support bracket for buildings	88515	1



Chute control ring

- This accessory fixes to the last section of the chute.
- It allows the last section of the chute to be easily manoeuvred into the desired position.

	REF	
Chute control ring	88516	1



Bracket & winch for chute

- Attaches to the chute support brackets for buildings and scaffold.
- Manual winch with 15 metres of cable, equivalent to the length of 12 chutes.
- Ideal for building renovation works where a tower crane is not

ovaluatio.	REF	
Bracket & winch for chute	88520	1



• Chute extension arms • Chute extension arms (2un)						
	REF					
Chute extension arms (2un)	88513	1				











For customized Tile Level display, please contact your local rep.



KIT TILE LEVEL QUICK PALBOX

- •Contains 16 Kits TILE-LEVEL QUICK (Ref. 02941)
- •It Includes LCD screen with demo video.
- •Dimensions: 60 x 40 x 120 cm.

	REF	
TILE-LEVEL palbox with screen (16 sets)	02998	1







For customized Delta display, please contact your local rep.



KIT DELTA LEVELING SYSTEM 20 UN. PALBOX

- Ready to use by just removing the cover.
- It contains:
- 20 DELTA Leveling System kits.
- Measurements: 23 5/8 x 15 3/4 x 41 5/16 (60 x 40 x 105 cm).

	REF	
DELTA LEVELING SYSTEM 1/32" (1mm) Pal Box (20 Un.)	03905	1
DELTA LEVELING SYSTEM 1/6" (1,5mm) Pal Box (20 Un.)	03906	1



Hidro Rounded Sponge-Display

- •Sponges provides individually packed and with cardboard display. Polyurethane sponges.

 • HIDRO models are highly absorbent.
- Extra large all purpose sponge.

	REF	
XL HIDRO ROUND SPONGE-DISPLAY (22 1/2"x 20 3/16"x 23 5/8")	68995	120



Mixed Rounded Sponge-Display

- •Sponges provides individually packed and with cardboard display. Polyurethane sponges.
- Mixed models : heavy duty grouting and haze buffer sponges.

	REF	
MIXED ROUND SPONGE-DISPLAY (22 1/2"x 20 3/16"x 23 5/8")	68996	120



Superpro Sponge

- Contains x135 units of ref. 20905.
 Dimensions: 23" x 15" x 47" (60 x 40 x 120 cm.).

	REF	
SUPERPRO sponge palbox	69955	1



General Display Stand

• Trays and shelves are optional.

	REF	
General display 40" (1000 mm.)	90811	1
General display 25" (650 mm.)	90812	1
Additional shelf for general display 40"	90570	1
Additional shelf for 25" general display	90571	1
Short hook for general display	90681	1
Set 2 display bars	90810	1
Cage general display 40" (1000 mm.)	90606	1
Cage general display 25" (650 mm.)	90607	1



Display for Manual Tile Cutters

Capacity to display 3 manual tile cutters.						
	REF					
Display for manual cutters.	90305	1				













CLUB RUBI APP

WWW.RUBI.COM



THE FIRST APP THAT GIVES YOU

REWARDS

FOR YOUR PURCHASES

The Club RUBI APP rewards your loyalty.
Discover all of the advantages!



EXTENDED WARRANTY



EXCLUSIVE PROMOTIONS



INCREASE YOUR POINTS



MULTIMEDIA CATALOGUE







DOWNLOAD IT NOWAND START ACCUMULATING POINTS

In this catalog to provide reader's maximum information as clearly as possible, we have used the following symbols.

				S	YMBOLOGY				
(2) WALET	2+1 years warranty	*	Adjustable flow		Cut Length	*	Maximum drill length	=	Metallic
23	2+3 years warranty	specie.	Smart Power		Tip-up table for mitring	*****	Mixing capacity		Reinforced Handle
WARRANTY	2 year warranty	Soft	Soft	•	Stainless steel table		Regulable		Flexible
	Units per pallet	• aunex	MAGNET	O mm inch	INCH/MM. ruler	[]	Max Height of the head		Comfort
	Units per box		Cutting height	=	Tip-up table for mitring	Ĕ	Rod's head diametre	%	Spout to prevent spillages
	Net weight without packaging		Separator power		Repetitive cuts	ئب	Wide notched trowel		UV Ray Resistant
*	Gross weight	<u> </u>	Fixed separator		Foldable head	ш	Notched height trowel	=	Reinforced
	With carrying case	<u>+3-</u>	Mobile separator	0.90	Angular measurement	HE	Notched Radius Trowel	8	Strong
	Weight with carrying case		Repetitive cuts	<u></u>	Plunge Effect	28	Trowel length		Embossed Scale
5	Power supply	145	45° cuts		Folding legs	×	Trowel width		Smokeless
RPM	Revolutions per minute		Base accessory		Mobile cart	₹	Bags per box	(6)	Recycled Tyre Rubber
w	Watts		Angular measuring	Level	Level	× , 🔯	Nº tile spacers per bag		Light
	Cutting length		Dual reinforced guide	Laser	Laser	× ' 🖰	Tile spacers for box	ANTIBAGE	Antishock
	Diagonal cutting length	PURE	PURE POWER		Fast-in		Sponge size	<u>@</u>	Easy Use
	Cutting height	ONE-HAND OPERATION	One Hand Action		Wet cutting	6	Absorption level (1-4)		Reduced dust and noise
~	Separator power	ERGO TROLLEY INCLUDED	Ergo Trolley Included	×	Dry cutting		Resistance to abrasion (1-4)		Easy Cleaning
\Longrightarrow	Mitre cutting length	OPTIONAL	Back Pack Optional	<u></u>	With blade	450	45°	<u></u>	Height of bucket
<u></u>	Miter Thickness cut		Zero Dust	0	Outside diameter	SA HAVEN	Resistant to extreme temperatures	Ţ	Bottom diameter
	Maximum cutting thickness - 1 stroke or 2 strokes	1	1 hour of continous work maximum, recommended by TNO	0	Inside diameter	HEAVY OUTY	Hardness and Robustness	Ö	Top diameter
	Length Width Height (machine overall dimensions)	3	3 hours of continous work maximum, recommended by TNO	♦	Disc segment high	0	Recycled material	⊟ :	Useable height
<u> </u>	Wall chaser effect	3	Power		Segment Thickness		Easy	C)	C3 system



Germans Boada SA and its subsidiaries comply with the Directive 2002/96/EC on waste electrical and/or electronic and Directive 2002/95/EC on the restriction of certain substances in their manufacture, applying the law of each member state according to EEC your specific criteria. (WEEE, WEEE, ECORAEE, etc ...) (RoHS).

^{**} Any manipulation of the machines voids the warranty. The warranty covers defects in manufacturing or assembly in accordance with applicable law.



^{*} The gross weight of some electrical machines can vary depending on the type of pallet and carton type used in packaging.



RUBI TOOLS USA Inc.

10813 NW 30th Street, Suite 110 DORAL, FLORIDA 33172 USA P. 1 305 715 9892 F. 1 305 715 9898 rubitools.usa@rubi.com

HEAD QUARTERS

GERMANS BOADA S.A.

Pol. Can Rosés, Avda. Olimpíades 89-91, P.O.BOX 14 08191 RUBI (Barcelona) SPAIN T. 34 936 80 65 00 F. 34 936 80 65 01 gboada@rubi.com

PROUD MEMBER OF:



















